The State of the Uniform: Attacks on Encrypted Databases Beyond the Uniform Query Distribution

Evgenios M. Kornaropoulos Brown University evgenios@cs.brown.edu Charalampos Papamanthou University of Maryland cpap@umd.edu Roberto Tamassia Brown University rt@cs.brown.edu

Abstract—Recent foundational work on leakage-based attacks on encrypted databases has broadened our understanding of what an adversary can accomplish with a standard leakage profile. Nevertheless, all known value reconstruction attacks succeed under strong assumptions that may not hold in the real world. The most prevalent assumption is that queries should be issued uniformly at random by the client. We present the first value reconstruction attacks for encrypted databases without any assumptions about the query or data distribution. Our approach uses the search pattern leakage, which exists in all known structured encryption schemes but has not been effectively utilized so far. At the core of our method lies a support size estimator, a technique that utilizes the repetition of search tokens with the same response to estimate distances between encrypted values without any assumptions about the underlying distribution. We develop distribution-agnostic reconstruction attacks for both range queries and k-nearest-neighbor (k-NN) queries based on information extracted from the search pattern leakage. Our new range attack follows a different algorithmic approach than stateof-the-art attacks, which are fine-tuned to succeed under the uniform queries. Instead, we reconstruct plaintext values under a variety of skewed query distributions and even outperform the accuracy of previous approaches under uniform query distribution. Our new k-NN attack succeeds with far fewer samples than a previously proposed attack and scales to much larger values of k. We demonstrate the effectiveness of our attacks by experimentally testing them on a wide range of query distributions and database densities, both unknown to the adversary.

I. Introduction

In searchable encryption [15], [32], [41], a client encrypts a privacy-sensitive data collection and outsources an encrypted database to a server that can efficiently answer search queries without ever decrypting the database. Known constructions handle rich and expressive queries [17], [22], [31] under the definitional framework of structured encryption (STE) [13]. For an overview of the area, see the survey by Fuller et al. [23].

To strike a balance between efficiency and privacy, structured encryption schemes reveal, by design, certain information about the query and its corresponding response—this is the so-called *leakage*. Despite cryptographic proofs guaranteeing that *nothing more is leaked* but what the designer allowed, the implications of the legitimately leaked information have not been fully grasped yet. The first generation of leakage-based attacks [8], [30], [45] focused on *query reconstruction* under various assumptions. The next generation of attacks [27], [33], [34], [35] supported *plaintext value reconstruction* by a server answering expressive queries on a one-dimensional database.

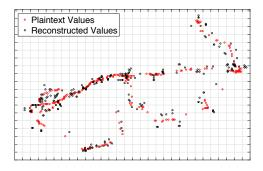


Fig. 1. Visual comparison between plaintext values of real-world private geolocation dataset Spitz (in red) and values reconstructed by our attack AGNOSTIC-RECONSTRUCTION-KNN on k-NN queries under a *Gaussian distribution* and k=10 (in black). Our attack achieves an approximate reconstruction (1) under a non-uniform query distribution and (2) with *half the queries* and larger k values compared to previous work [34].

In this paper, we present the first efficient reconstruction methods from range and k-NN queries that do not rely on any assumption about the query distribution or the underlying data.

A. Motivation and Approach

We overview the limitations of four state-of-the-art attacks supported by a detailed theoretical analysis and experimental evaluation [27], [33], [34], [35] and outline our new approach.

Uniform Query Distribution Assumption. The first value reconstruction attack for range queries was proposed by Kellaris-Kollios-Nissim-O'Neil (KKNO) [33]. It assumes that queries are issued uniformly at random. Lacharité-Minaud-Paterson (LMP) [35] studied the same problem for the special case of *dense* databases—this is a simpler problem since reconstructing order is equivalent to reconstructing values. The work by Grubbs-Lacharité-Minaud-Paterson (GLMP) [27] gives three main reconstruction attacks for range queries under different assumptions: attacks GENERALIZEDKKNO and APPROXVALUE assume an underlying uniform query distribution, extend the underlying ideas of KKNO, and present a new analysis on the query complexity; attack AOR-to-ADR does not assume uniform queries but assumes that the attacker knows both the query distribution and an approximation of the data distribution. Kornaropoulos-Papamanthou-Tamassia (KPT) [34] propose reconstruction attacks for k-nearest neighbor queries under the uniform query distribution. The above attacks, summarized in Table I, set the foundations for understanding the implications of leakage but only succeed

TABLE I
ASSUMPTIONS OF STATE-OF-THE-ART VALUE RECONSTRUCTION ATTACKS AND OUR NEW ATTACKS

| Value Reconstruction Attack Algorithms | Query Type | Assumptions | | | | |
|---|--------------|--------------|------------------|-------------------|--------------------|----------|
| | | Query | Data Values in a | Known | Known | Dense |
| | | Distribution | Fixed Region | Data Distribution | Query Distribution | Database |
| KPT [34] | k-NN | Uniform | - | - | - | - |
| KKNO [33] | Range | Uniform | - | - | - | - |
| GLMP [27] GENERALIZEDKKNO | Range | Uniform | - | - | - | - |
| GLMP [27] APPROXVALUE | Range | Uniform | • | - | - | - |
| GLMP [27] AOR to ADR | Range | Unknown | - | • | • | - |
| LMP [35] | Range | Unknown | - | - | - | • |
| This Work | k-NN & Range | Unknown | - | - | - | - |

under *strong assumptions* that potentially do not hold in the real world, e.g., uniform query distribution. Thus, the following question still remains open:

"Is it possible to devise attacks that reconstruct an approximation of the plaintext values without any assumptions about the query distribution or the data distribution?"

Our work answers this question in the affirmative and presents reconstruction techniques that are *query and data distribution agnostic*. The key to achieve such a generalization lies in the *search pattern leakage* which is revealed in all known STE schemes but has been overlooked so far. See Figure 1 for an illustration of a reconstruction achieved by our attacks.

Fundamental Limitations of Current Range Attacks. A natural approach for answering the above question would be to extend existing algorithmic techniques to work for arbitrary query distributions. To explore this possibility, we first give a high-level intuition of the range reconstruction attacks KKNO, GENERALIZEDKKNO, and APPROXVALUE. Through the access pattern leakage, which appears in the vast majority of STE schemes, the attacker can see which and how many queries return a given encrypted record. Assume the attacker knows the space of possible plaintext values, e.g., values from 0 to 100 representing attribute age. If range queries are generated uniformly, the attacker expects values in the middle (e.g. age = 50) to be returned more often than values towards the ends (e.g. age = 1). Formally, the reference probability of a value v captures the likelihood that value v will be returned in a response to a query. It is defined as $\sum_{r \in \mathcal{R}_v} \Pr[r]$, where \mathcal{R}_v is the set of ranges containing v and Pr[r] is the probability of querying range r. Reference probabilities can be easily pre-computed by an attacker who knows the query distribution.

The reference probability of plaintext values for two query distributions is shown with histograms in in Figure 2(b). After observing enough queries, the attacker computes the frequency of each encrypted value in the responses and then tries to find a close match of with a pre-computed reference probability, taking the corresponding plaintext value as a reconstruction. This technique works well for the uniform query case as the reference probabilities (blue histogram) vary significantly over the universe of plaintext values. However, there are fundamental limitations when trying to exend this approach. For instance consider the Span range query distribution, inspired by a realistic behavior from a client, depicted as a heatmap in Figure 2(a), where the lower boundary of the range is on the Y-axis, the upper boundary is on the X-axis and the color

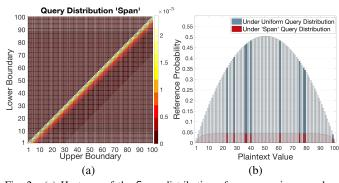


Fig. 2. (a) Heatmap of the Span distribution of range queries on values from 0 to 100, where the probability of query [a,b] is proportional to $(N-b+a)^{25}$. (b) Reference probabilities of plaintext values under the uniform query distribution (blue histogram) and Span query distribution (red histogram). Reconstructing the values of an encrypted database, shown with solid bars, from their empirical reference probabilities, is easy under the uniform query distribution but hard under the Span query distribution.

of each square denotes the probability of issuing this query. One can visually confirm that queries around the diagonal, i.e., queries with short span, have brighter color, hence are more likely to be issued. The reference probability for the Span query distribution is shown with the red histogram in Figure 2(b). Note that the reference probabilities of 60% of potential plaintext values differ by less than 10^{-8} . Thus, the Span query distribution causes all state-of-the-art attacks to fail as the adversary cannot distinguish most encrypted values from their observed frequency.

More generally, one can define query distributions where the reference probabilities are *identical* so no matter how many queries are observed, the adversary cannot distinguish between potential plaintext reconstructions in the information-theoretic sense. Interestingly, the fact that frequency-based attacks fail in "smooth" distributions is used as a form of mitigation by Lacharité-Paterson [?], who study introducing multiplicities in the records and "spreading" the frequency of among the copies. From the above example we see that for range queries we need a *radically different reconstruction approach* to generalize.

How Many Queries Return a Response? Taking a step back to rethink reconstruction attacks, there is a piece of information that has not been fully exploited to overcome the uniform query assumption. This is the *number of queries that* a return a given response, r, among the possible range queries. Let x_r be the number of lower query boundaries that can potentially return response r, and let y_r be the number of upper boundaries that can potentially return the same response, r. The total number of queries that return response r is essentially

 $N_r = x_r \cdot y_r$, but more importantly, both x_r and y_r are distances between consecutive encrypted values. Therefore if we knew N_r for all r we could set up a system of equations containing x_r and y_r and retrieve the distances between all values in the database, effectively computing the values themselves.

However, the exact values of N_r are not available. Our main approach lies in *estimating* N_r using search pattern leakage (which is part of all known constructions) and then setting up carefully-crafted optimization problems to retrieve an estimation of the underlying distances/values.

Harnessing Search-Pattern Leakage. The search pattern leakage reveals to the adversary if two encrypted queries, called search tokens, are generated from the same query. Interestingly none of the aforementioned state-of-the-art attacks [27], [33], [34], [35] utilize the search-pattern leakage, considering it harmless. We argue that this leakage can be instead exploited. Suppose that 10^3 observed search tokens (not-necessarily distinct) return response r. If these 10^3 tokens are the same, we can make a probabilistic argument that there aren't that many queries that return r. On the contrary, if all 10^3 are distinct, then there are clearly at least 10^3 queries, and likely more, that return r. More formally, the problem of estimating the number of unseen outcomes from the frequency of observed outcomes is called support size estimation and it has a rich history [5], [24], [44]. We use non-parametric support size estimation techniques that make no assumptions about the underlying distribution to re-think reconstruction algorithms for encrypted databases. Our techniques reconstruct very accurately even in the case of "smooth" frequencies of retrieval due to the fact that our attacks are based on the number of possible queries that return a response, a quantity that can be efficiently estimated under flat frequencies, as we demonstrate in our experiments.

B. Our Contributions

We study what an adversary can achieve by utilizing both the search pattern and the access pattern leakage for range and k-NN queries on one-dimensional databases without making any assumptions about the query or data distribution.

- Handling Arbitrary Query Distributions. We first describe how the adversary can achieve knowledge transfer from statistics and learning theory to reconstructing encrypted databases. By partitioning the multiset of observed token-response pairs (t,r), the adversary can study each partition separately and draw inferences about the number of possible tokens that return r. We benchmark the state-of-theart non-parametric support size estimation techniques under various (unknown to the adversary) query distributions. Our experiments indicate that certain estimators are better under different query distributions so we propose a new modular approach to pick the best estimation for the sample in hand. We further derive analytical expressions for known high-order non-parametric estimators, which is of independent interest.
- A New Approach for Range Queries. Armed with techniques for estimating the number of queries that return a response, we develop a new machinery to approximately reconstruct an encrypted database. On a high-level, each

estimation gives us information about two distances between encrypted values. But these estimations are made independently and with a different sample sizes. We propose an efficient new algorithm, AGNOSTIC-RECONSTRUCTION-RANGE, that is based on an unconstrained convex optimization problem so as to piece together the above independent estimations and output estimated distances between consecutive values of the database. Our modeling gives higher weight to estimations made after observing a larger number of queries. We test our attack under a variety of query distributions and database densities, and show it achieves reconstructions with good accuracy. Also, AGNOSTIC-RECONSTRUCTION-RANGE outperforms GENERALIZEDKKNO for the majority of tested setups under the uniform query distribution, which is noteworthy because our algorithm is unaware of how the queries are issued and GENERALIZEDKKNO is fine-tuned for the uniform case.

• Revisiting k-NN Queries. For the problem of reconstruction from k-NN queries, we plug our support size estimators into the KPT algorithm to derive an estimation of the length of the Voronoi segments without relying on the uniform query distribution. Even though in theory this direct application is valid, due to the fact that for arbitrary query distributions the estimations are less accurate than in the uniform case, our initial experiments demonstrated that more often than not the resulting collection of estimated lengths is not a Voronoi diagram and thus KPT returns no reconstruction. To remedy this problem, we propose a new and efficient approach via forming a constrained convex optimization problem that discovers the minimum distortion of the estimated lengths so as to force the lengths to become a valid Voronoi diagram. The formulation of KPT appears as a set of constraints in this new algorithm. Due to the minimum distortion insight, our proposed AGNOSTIC-RECONSTRUCTION-KNN always outputs a reconstruction as opposed to the all-or-nothing approach of KPT. Furthermore, since we don't explicitly build the set of all possible solutions, our approach scales to larger k compared with KPT. An illustration of a reconstruction for a real-world dataset of privacy-sensitive geolocation is shown in Figure 1. This reconstruction is achieved with half the queries compared to KPT, under a Gaussian query distribution, and with one-dimensional relative error of 0.08%.

II. BACKGROUND

A database is a collection DB of n records $(id_i, val(id_i))$, $i=0,\ldots,n-1$ where id_i is a unique identifier and $val(id_i)$ is a value from the universe $[\alpha,\beta]$. We assume discrete values so that α , β , and $val(id_i)$ are integers and denote with $N=\beta-\alpha+1$ the size of the universe. For the sake of simplicity of the analysis, we assume that the mapping from records to values is injective, that is, there is a single record in the database associated with a value. We call density of the database the fraction of values from the universe that are assigned to records. E.g., the density assumption studied by Lacharité et al. [35] corresponds to density 100%. A range query consists of two values $a \leq b$ from the universe and its response is the set of identifiers of the database records with values within

interval [a,b]. A k-NN query consists of a value from the universe and its response is a set of k unordered identifiers, where k is fixed and decided at setup-time. We use the term query to refer to the plaintext query parameter(s) and the term $search\ token$ to refer to the encrypted query parameter(s) that the client sends to the server. We define $access\ pattern\ leakage$ the set of encrypted records that are retrieved as part of the response to a token. We define $search\ pattern\ leakage$ the ability of the server to observe whether two tokens were generated from the same plaintext query. Although there are $response-hiding\ STE\ schemes$ that minimize the access pattern leakage by imposing a storage overhead, the widely used constructions actually reveal the access pattern for the sake of efficiency. To the best of our knowledge, all structured encryption schemes leak the search pattern.

Assumptions. Our work makes *no assumptions* about the query distribution, data distribution, or access to any auxiliary information about them. Our assumptions are as follows:

- Static Database. No updates, i.e., addition, deletions, take place once the database is encrypted.
- Fixed Query Distribution. We assume that the adversary issues queries with respect to a fixed query distribution. We emphasize that our adversary does not know any information about the family or the parameters of the query distribution.
- Correctness. We consider schemes where the response to the issued query is correct. We do not consider schemes that return missing responses or false positive responses, e.g., Logarithmic-SRC [17] and "over-covers" from [22].
- One-dimensional Data Values. We do not address encrypted databases for high-dimensional data [14].
- Known Setup. We assume that the adversary knows the number of encrypted values n, the size of the universe of values N and the endpoints of the universe α, β .
- Injective Mapping of Search Tokens. We assume that distinct queries, can be either a pair of values like the range queries or a single value like the k-NN, map to distinct search tokens. We note that there are cases where search token are comprised by a *set of search tokens*, e.g. [22], [17]. In this case we view the output of the token generation algorithm as a *single token* by first imposing a canonical ordering on the set and then concatenating the tokens. We note here that the injective mapping is a property that is satisfied, to the best of our knowledge, by all known STE encryption schemes.

Order Reconstruction. There is a plethora of techniques [27], [34], [35] in the literature that reconstructs the order of the encrypted values using only the access pattern leakage. For simplicity of the exposition, we assume that the adversary can successfully reconstruct the order by using the appropriate algorithms from the above works and we instead focus on the problem of reconstructing the *plaintext values*. Thus, we treat the ordering as an input to out new value reconstruction algorithms and our techniques are not affected by how this ordering was constructed.

III. HOW TO EXPLOIT SEARCH-PATTERN LEAKAGE

In this section, we introduce our main tool to reconstruct the plaintext values of an encrypted database without any assumption about the data or query distribution. Given a fixed query distribution, the repetition of search tokens, i.e., search-pattern leakage, reveals information about the total number of search tokens that return a specific encrypted response. This key observation relates our attack to the extensively studied problem of estimating the support size of a distribution.

We first show how to partition token-response pairs and interpret them as samples from the unknown query distribution. Next, we benchmark two widely-used non-parametric estimators under various query distributions. Finally, we propose a new modular estimator for our attack. Since we obtain a different estimator per encrypted response, the next section shows how to combine the acquired estimations to reconstruct the entire encrypted database.

A. Conditional Probability Distributions over the Leakage

In this subsection, we show how an adversary that is given a multiset of m token-response pairs $D = \{(t_1, r_1), \ldots, (t_m, r_m)\}$, can partition the tokens and analyze each group as a sample from a *conditional probability distribution*. By conditioning on the information observed from the access pattern leakage, we group the information observed by the search pattern leakage.

Remark 1. Let $D = \{(t_1, r_1), \ldots, (t_m, r_m)\}$ be the multiset of tokens and their corresponding response under an arbitrary token distribution. The multiset of tokens with the same associated response, i.e., $D_i := \{t_j | (t_j, r_i) \in D, r_i \subseteq \{id_0, \ldots, id_{n-1}\}\}$, is a sample from the conditional probability distribution $p_{T|R}(T = t | R = r_i)$.

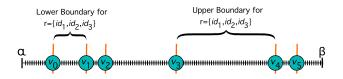


Fig. 3. To observe response $r = \{id_1, id_2, id_3\}$ the start of the query range must be in-between v_0 and v_1 and the end must be in-between v_3 and v_4 . Thus, the total number of queries that return r is $(v_1 - v_0) \cdot (v_4 - v_3)$.

Range Queries. We recall again our assumption that the mapping from range queries to tokens is injective. However, we note that our attack can be applied also to structured encryption schemes that generate *multiple tokens per query* with no false positives. In this scenario the attacker creates a canonical ordering of the collection of tokens, e.g., by lexicographical-ordering, and treats their concatenation as a single token. Schemes with this property include the BRC and URC token generation presented in [17], as well as the cover selection approach presented in [22]. The partition of the token-response pairs is performed with respect to a specific response. Consider a database with values $\{v_0, \dots, v_{n-1}\}$ from a universe $[\alpha, \beta]$. Since we do not consider schemes

with false positives, the number of distinct tokens that return a given response $r=\{id_i,\cdots,id_j\}$ is equal the product $(v_i-v_{i-1})\cdot(v_{j+1}-v_j)$, where v_{-1} and v_n refer to α and β , respectively. An example is depicted in Figure 3.

Remark 2. For the case of range queries on an encrypted database the support size of the conditional distribution $p_{T|R}(T=t|R=\{id_i,\ldots,id_j\})$, where $0 \le i \le j \le n-1$, is the product of (1) the distance between values v_{i-1} and v_i and (2) the distance between values v_j and v_{j+1} , i.e., $(v_i-v_{i-1})\cdot(v_{j+1}-v_j)$.

k-NN Queries. A Voronoi diagram gives a natural partition of the query space for k-NN queries. It is known [34] that given a Voronoi diagram, the endpoints of each Voronoi segment correspond to bisectors between the values.

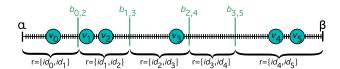


Fig. 4. Voronoi diagram of a database with 6 values v_0, \ldots, v_5 and 2-NN queries. Short vertical black lines indicate distinct queries and tall vertical green lines indicate bisectors $b_{i,i+2}$ for values v_i and v_{i+2} .

Figure 4 shows the Voronoi diagram for 2-NN queries on a database DB with values v_0,\ldots,v_5 from range $[\alpha,\beta]$. The bisectors of the diagram, $b_{i,i+2}$, partition the query points into intervals where queries yield the same response. E.g., all query points between bisectors $b_{1,3}$ and $b_{2,4}$ yield response $\{v_2,v_3\}$. In our scenario of an encrypted database, the response is a pair of identifiers. Accordingly, we define the following partition of query tokens for k-NN queries: a search token t belongs to group D_i if its response is $\{id_i,\ldots,id_{i+k-1}\}$, for $i\in[0,n-k]$. We recall here our assumption of an injective mapping from queries to tokens, i.e., we never map two distinct queries to the same token. Therefore, the probability distribution on k-NN queries transfers to the probability distribution on tokens.

Let T be a random variable whose possible values are the tokens for k-NN queries generated by the client under an arbitrary token distribution. Let R be a random variable whose possible values are the k-NN responses with respect to DB.

Remark 3. For the case of k-NN queries on an encrypted database, the support size of the conditional distribution $p_{T|R}\left(T=t|R=\{id_i,\ldots,id_{i+k-1}\}\right)$ is also the length of the corresponding Voronoi segment, i.e., $b_{i,i+k}-b_{i-1,i+k-1}$.

B. Estimate Support Size of Each Distribution

In this subsection, we show how to utilize the *frequency* of the observed search tokens so as to estimate the number of possible search tokens that return a specific response r, i.e., estimate the support size of a conditional probability distribution with respect to r. In our approach, each response has a *different non-parametric estimator* that is "fine-tuned" for the specific conditional probability distribution. We focus on a *single response* but in the next section, we describe how an adversary can combine the estimations for different responses to

achieve reconstruction. Furthermore, the estimation techniques described here are applied to both range and k-NN queries. To comply with the notation in the literature [44] on support size estimators, in this subsection N denotes the support size of a single query distribution, whereas in the rest of the paper N denotes the size of the universe of values, i.e., $N = \beta - \alpha + 1$.

Formulation. We assume a conditional probability distribution $p_{T|R}$ with respect to response r that contains N distinct search tokens observed with probabilities $\pi_i = (\pi_0, \dots, \pi_{N-1})$. The adversary does not know the support size N or probabilities π_i . The main question we address is:

Given a sample D of m search tokens (with multiplicities) from $p_{T|R}$, what is the **total** number of search tokens in $p_{T|R}$ with non-zero probability?

Let f_i be the number of search tokens that are observed i times in the sample. We briefly recall the terminology from [44]. The fingerprint of sample D is the vector $F = (f_1, f_2, \ldots, f_m)$, where |D| = m. Vector F is essentially the frequency of the frequencies. Then we can express the total number of all distinct search tokens as $N = f_0 + \sum_{i=1}^m f_i$ and the number of observed search tokens as $d = \sum_{i=1}^m f_i$. Similarly to [44], we call the the histogram of the query distribution Q over the elements of $p_{T|R}$ the mapping $h_Q: (0,1] \to [0,N]$, where $h_Q(\pi)$ is the number of $p_{T|R}$ elements that occur in probability mass function Q with probability π . Notice that the fingerprint is defined according to a sample while the histogram is defined according to the query distribution.

One Experiment Captures Multiple Distributions. We call a distribution property *symmetric*, or label-invariant, if it only depends on the histogram of the distribution. Thus, a symmetric property does not depend on the *labeling* or the order of the search tokens. The following remark follows from Lemma 17 in [3].

Remark 4. The support size of $p_{T|R}$ is a symmetric property.



Fig. 5. An illustration of three query distributions with the same histogram. The result of a support size estimation is the *same* in all three cases.

Jumping ahead, this important property comes into play in our evaluation. When we fix in our experiments the query distribution, we implicitly fix the conditional probability distributions too. The symmetric property implies that from the point of view of the estimator, it makes no difference which token maps to which fixed probability value. Thus, the result of an experiment would be the same *for every assignment* of the chosen fixed probability values to tokens. As an example, the three pmfs presented in Figure 5 have *the same probability values* but different labelings. Since the fingerprint is the same, the support size estimation on the ordered "towers" on the left gives the same estimation as the pmf in the middle or the bell-shaped pmf to the right.

Related Work. The problem of estimating the support size of a distribution has appeared in several fields in different forms. Examples include the estimations of the number of English words Shakespeare knew [21], the number of species in a population of plants or animals [7], and how many dies were used on an ancient coin [42]. As reviewing this large body of work is beyond the scope of this paper, we refer the reader to the following surveys [5], [12], [24]. We note that naive application of the estimators for the equiprobable case [29], [36], [29] to settings with varying probabilities has been shown to give an estimation with negative bias [36].

In our work, instead of deploying parametric estimators that assume an underlying family of distributions, we use a more general non-parametric approach that is distribution agnostic.

The Jackknife Method. Resampling techniques are nonparametric methods of statistical inference that draw repeated subsamples from the original sample D. In this work we are interested in the jackknife method originally proposed by Quenouille in [40]. In certain scenarios it is not known how to compute an efficient unbiased estimator of a statistic of interest generally denoted as θ . Therefore given a biased estimator θ for a statistic the jackknife approach estimates the bias via sampling with replacement from D. An estimate of the bias $\widehat{\text{bias}}_{Jack}$ can be used to correct the estimator as follows:

$$\hat{\theta}_{Jack} = \hat{\theta} - \widehat{\text{bias}}_{Jack}$$
.

The resampling approach of the jackknife is the following: to form a new sample we leave one observation out so as to create the subsample $D_{(i)}=(d_1,\ldots,d_{i-1},d_{i+1},\ldots,d_m)$. We denote as $\hat{\theta}_{(i)}$ the estimation of θ that is computed based on $D_{(i)}$. The term $\hat{\theta}_{(.)}$ denotes the average of all possible leaveone-out estimations, i.e., $\hat{\theta}_{(.)} = \sum_{i=1}^{m} \hat{\theta}_{(i)}/m$. The jackknife bias is defined as:

$$\widehat{\text{bias}}_{Jack} = (m-1)(\hat{\theta}_{(.)} - \hat{\theta}) = (m-1)(\frac{1}{m} \sum_{i=1}^{m} \hat{\theta}_{(i)} - \hat{\theta}).$$

The multiplicative term (m-1) in the above expression is rather counter-intuitive at first sight. One way to interpret this term is to assume that for a fixed m the expected value of the estimator $\hat{\theta}$ is the estimand plus a bias term of the form bias = $b_1(\theta)/m$. In this case we get:

$$E[\widehat{\text{bias}}_{Jack}] = (m-1) \left(E[\hat{\theta}] - \frac{1}{m} \sum_{i=1}^{m} E[\hat{\theta}_{(i)}] \right)$$
$$= (m-1) \left(\theta + \frac{b_1(\theta)}{m} - \theta - \frac{b_1(\theta)}{m-1} \right) = \frac{b_1(\theta)}{m} = \text{bias}$$

Therefore the expectation of the bias estimate is the true formula of the bias. The above exposition concerns the first order *jackknife estimator* since it corrects biases of the order O(1/m). This approach can be generalized to formulate the k-th order jackknife estimator that results in a bias of the order $O(m^{-k-1})$. There is an inherit trade-off between the bias and variance, the higher the order of the jackknife estimator the smaller the bias and the larger the variance. Our estimators come directly from the work of Burnham and Overton [6], [7] and where originally proposed for estimating animal populations. The statistic that we are interested in is the total number of distinct

classes N. The initial biased estimator \widehat{N} is the number of distinct classes observed in sample D, i.e., $\widehat{N} = d = \sum_{i=1}^{m} f_i$. The following expressions present the "bias-corrected" formula of the originally biased estimator N, the order of the jackknife describes the level of bias correction applied. For a fixed sample size m the jackknife estimator of order i is a simple linear combination of the fingerprint $F = (f_1, \ldots, f_m)$. That is the *i*-th order jackknife estimator can be expressed as:

$$\hat{N}_{J(i)} = \sum_{k=1}^{m} \alpha_k^{(i)} f_k, \tag{1}$$

, where
$$\alpha_k^{(i)}$$
 coefficients are a function of the sample size m . The jackknife estimators for $\widehat{N}_{J(1)}, \widehat{N}_{J(2)}$, and $\widehat{N}_{J(3)}$ are:
$$\widehat{N}_{J(1)} = d + \frac{m-1}{m} f_1, \quad \widehat{N}_{J(2)} = d + \frac{2m-3}{m} f_1 - \frac{(m-2)^2}{m(m-1)} f_2,$$

$$\widehat{N}_{J(3)} = d + \frac{3m-6}{m} f_1 - \frac{(3m^2-15m+19)}{(m-1)m} f_2 + \frac{(m-3)^3}{(m-2)(m-1)m} f_3.$$

The derivation of the jackknife estimators $\widehat{N}_{J(i)}$ for $i \in [4, 10]$ appear in the Appendix, these analytical expressions may be of independent interest since they have not appeared before.

Selection of the Jackknife Order. Since we have we have the analytical expression of jackknife estimators $\hat{N}_{J(i)}$, for $i \in [0, 10]$ an interesting question is how can we choose the appropriate order i given what we observed so far? To tailor the order of the jackknife estimator given the data in hand we deploy the order-selection technique originally proposed in [7] based on hypothesis testing. At a high-level this method tests the null hypothesis $H_i: E[\widehat{N}_{J(i+1)} - \widehat{N}_{J(i)}] = 0$ against $H'_i: E[\widehat{N}_{J(i+1)} - \widehat{N}_{J(i)}] \neq 0$ sequentially for $i \leq 10$ and choose the estimator $\widehat{N}_{J(i')}$ such that $H_{i'}$ is the first null hypothesis not rejected. We denote the above method for order selection as JACKKNIFE-SELFTUNE.

The Valiant-Valiant Estimator. The work by Valiant and Valiant [44] introduced a framework for rigorously estimating the histogram of a discrete probability distribution from a sample. Since we are using the estimator from [44] as is, we limit our exposition into a high-level description of the estimator and its guarantees and we refer the reader to the original manuscript [44] for the detailed description. The VALIANT-VALIANT estimator takes as an input a sample from an unknown distribution, creates the fingerprint and then computes a plausible histogram that might have produced the observed fingerprint. Because there are numerous histograms that explain equally well the observed fingerprint the authors propose a method that picks the "simplest" among them.

Theorem 1. (Corollary 1.12 [44]) There exist absolute positive constants ζ, γ such that for any $0 < \epsilon < 1$, there exists N_{ϵ} such that for any $N>N_\epsilon$, given a sample of search tokens D of size $m>\frac{\gamma}{\epsilon^2}\frac{N}{\log N}$ sampled from any query distribution π over the domain of $p_{T|R}$ of size $|p_{T|R}| = N$, the Valiant-Valiant estimator outputs a \hat{N} such that

$$\Pr(|N - \hat{N}| \le N\epsilon) \ge 1 - e^{-N^{\zeta}},$$

provided none of the probabilities in π lie in $(0, \frac{1}{N})$.

It is worth noting that the above guarantees are bounds on the convergence rate and not essential parameters for the VALIANT-VALIANT estimator. The algorithm itself does not

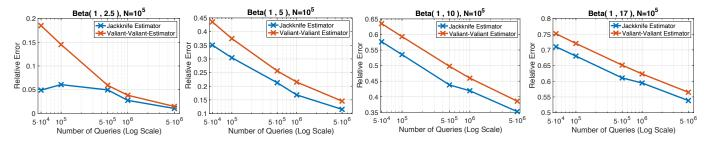


Fig. 6. Comparison of estimators JACKKNIFE-SELFTUNE and VALIANT-VALIANT with respect to their relative error in support size estimation.

depend on any of the above parameters and its only input is a sample D of any size.

Evaluation of the Estimators. We conduct experiments to evaluate the performance of the estimators VALIANT-VALIANT and JACKKNIFE-SELFTUNE. The only input that the two non-parametric estimators take is a sample form an unknown query distribution and based on the frequency of the search tokens they estimate the support size. We compute the relative error of the support size estimation under different settings:

- Query distribution. We deploy a discretized Beta probability distribution $Beta(\alpha,\beta)$ defined under parameterizations that take values $\alpha=1$ and $\beta=\{1,2.5,5,10,17\}$.
- Scale of support size. Chosen from $N = 10^5$.
- Number of observed search tokens. Varying sample size.

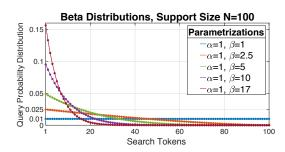


Fig. 7. Evaluation of the estimators is conducted under various query distributions parameterized as a Beta probability mass function.

We differentiate in our text between the α, β that denote the boundaries of the universe of values, see Section II, from the α, β used for the *Beta* probability distribution by characterizing the latter as parameters of the distribution. Figure 7 shows the tested parameterizations of the Beta distribution. Beta is defined under continuous interval [0,1] which we discretized into N segments of equal length. Parameter $\beta = 1$ gives the uniform distribution, parameter $\beta = 2.5$ gives an almost linear decay. For parameter $\beta = 10$, we have roughly a power law, i.e., the Pareto principle, where roughly 80\% of the mass is distributed among 20% percent of the search tokens. This behavior has been recorded in a lot of real-world phenomena. To give some more concrete statistics, for parameters $\beta = 2.5, 5, 10, 17$ the percentages of search tokens that: (a) have probability less than 1/N are 54%, 67%, 77%, 84% and (b) have probability less than $1/N^2$ are 0.5%, 12%, 36%, 54%, respectively. For each parametrization we tested $5 \cdot 10^3$ instances and in Figures 6 and 8 we report the average absolute

relative error. We recall that even though our experiments are conducted over a fixed family of distributions, e.g., the beta distribution, by Remark 4 our observations apply to any permutation of beta "towers" of probability mass and thus cover a wide range of query distributions. As it can be seen in Figure 6 estimator JACKKNIFE-SELFTUNE is more accurate than VALIANT-VALIANT in the majority of the tested settings. The above measurements experimentally confirm the guarantees of Theorem 1 since a sublinear number of queries is enough to predict the existence of unobserved search tokens except the ones that have probability less than 1/N. Another observation is that the maximum tested number of observed search tokens, i.e., 500N, resulted in a relative error that is close to the percentage of search tokens with probability less than $1/N^2$.

Interestingly, for the case of uniform query distribution the VALIANT-VALIANT estimator is *significantly more accurate* when the number of samples is sublinear. Based on this observation we propose a "modular-estimator" to achieve the best of both worlds, an agnostic non-parametric estimator that deploys (1) the VALIANT-VALIANT when the query distribution is uniform and (2) the JACKKNIFE-SELFTUNE otherwise.

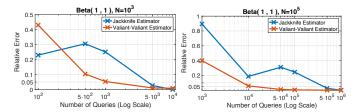


Fig. 8. Comparison of estimators under uniform query distribution.

Modularity via Property Testing. Our estimator is Algorithm 1 (MODULAR-ESTIMATOR). The work of Goldreich and Ron [26] introduced a property testing [25] technique called *collision-probability tester* that given a sample from an unknown distribution it tests whether the sample originated from a distribution that is ϵ -afar from the uniform over [1, N]. Recent analysis by Diakonikolas *et al.* [19] showed a tight upper bound on the sample complexity of $O(\sqrt{N}/\epsilon^2)$ which proves sample-optimality. The collision-probability tester takes as parameters the desired error ϵ the sample D and the support size N as an input. Unfortunately in our setup we do not know N therefore in our algorithm we use the output of VALIANT-VALIANT as an approximation \hat{N} to perform the collision-probability tester. Our approach is modular in the

sense that different modules, i.e., estimators, are used for different "shapes" of query distributions. For concreteness we chose 0.1 as the threshold of the significance level of hypothesis testing, per recommendation of [7], and a fixed error ϵ for the collision-probability tester but these quantities can be tuned differently.

Algorithm 1: MODULAR-ESTIMATOR

```
Input: Multiset of m search tokens D sampled according to p_{T|R}
     Output: Estimation of the support size \hat{N}
  1 Deploy VALIANT-VALIANT estimator with input D and get \hat{N}_V;
 2 Compute number of collisions c \leftarrow |\{j < k : k \in [2, m], t_j = t_k\}|;
 3 Set the error parameter for the tester \epsilon \leftarrow 1/\hat{N}_V;
 4 if c/\binom{m}{2} \leq (1+2\epsilon^2)/\hat{N}_V then // collision prob. tester
            return \hat{N}_V since it passed the tester
  6 end
     // Deploy Jackknife-SelfTune;
 7 Set number of unique tokens based on fingerprint d \leftarrow \sum_{i=1}^{m} f_i;
 s for i \leftarrow 1 to 9 do
           Set b_k \leftarrow \alpha_k^{(i+1)} - \alpha_k^{(i)}, where \alpha_k^{(i)} is the k-th coefficient of the jackknife estimator of order i, see Equation (1);
           \begin{array}{l} N_{J(i+1)} - N_{J(i)} \leftarrow \sum_{k=1}^m b_k f_k \qquad // \text{ Eq. (1);} \\ \widehat{\mathrm{var}}(\hat{N}_{J(i+1)} - \hat{N}_{J(i)}|d) \leftarrow \frac{d}{d+1} \left( \sum_{k=1}^m (b_k)^2 f_k - \frac{\left(\hat{N}_{J(i+1)} - \hat{N}_{J(i)}\right)^2}{d} \right); \end{array}
10
11
           Formulate the test statistic T_i \leftarrow \frac{\hat{N}_{J(i+1)} - \hat{N}_{J(i)}}{\sqrt{\widehat{\text{var}}(\hat{N}_{J(i+1)} - \hat{N}_{J(i)}|d)}} for the
12
            null hypothesis H_i: E[\widehat{N}_{J(i+1)} - \widehat{N}_{J(i)}] = 0;
            Since T_i follows approximately a standard distribution, we can
13
            derive its corresponding two-sided significance level, denoted as P_i;
14
            if P_i > 0.1 then
                  return \hat{N}_{J(i)} since the null hypothesis H_i is not rejected
15
16
            end
17 end
```

IV. REVISITING DATA RECONSTRUCTION ATTACKS

In this section, we use the techniques from Section III to develop new reconstruction attacks on encrypted databases using both the search-pattern leakage and access-pattern leakage. Our reconstruction algorithm for range queries (Section IV-A) is significantly different from previous approaches. Our reconstruction algorithm from k-NN queries (Section IV-B) builds on previous work [34] but follows a different algorithmic strategy so as to reduce the number of required samples and also scale for larger values of k. We experimentally demonstrate the accuracy of our reconstruction algorithms under various query distributions and densities of the database.

A. Reconstruction from Range Queries

Illustrative Example. We start by conveying the intuition of our range attack with an application on a simple database with only three values, $\{v_0 = 7, v_1 = 15, v_2 = 20\}$ from universe [1, 30] shown in Figure 9. The distances between consecutive pairs, $L_i = v_i - v_{i-1}$, are $L_0 = 7$, $L_1 = 8$, $L_2 = 5$, $L_3 = 11$.

For simplicity, we consider first the restrictive scenario where the adversary has observed all possible range queries. In this case, there is *no need to estimate* the number of range-queries that return a specific response r', it is enough to count the number of unique queries that return r'. In other words, the adversary knows the exact support size for every conditional probability distribution $p_{T|R}\left(T|R=r'\right)$. From Remark 2, the support size can be expressed as the product L_i, L_j for the

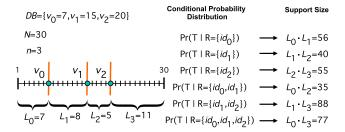


Fig. 9. Illustrative example of a database along with all the possible conditional probability distributions and their corresponding support size.

appropriate pair i, j. The support sizes of all conditional distributions of this example are illustrated in Figure 9.

To compute the n+1 unknowns L_0, L_1, L_2, L_3 , the adversary solves the following set of $\binom{n}{2}$ equations:

$$L_0 \cdot L_1 = 56$$
 $L_1 \cdot L_2 = 40$ $L_2 \cdot L_3 = 55$
 $L_0 \cdot L_2 = 35$ $L_1 \cdot L_3 = 88$ $L_0 \cdot L_3 = 77$ (2)

One can apply the logarithmic function to transform the products to sums, i.e., $x_0 = \log(L_0), x_1 = \log(L_1), x_2 = \log(L_2), x_3 = \log(L_3)$. Then, using elementary row operations on the system of linear equations one can easily compute the echelon form and show that the rank of the matrix is n+1, thus there is a unique and exact reconstruction for the restrictive scenario where the adversary has seen all possible queries. The above analysis was also presented independently in [37].

We now consider the more realistic, general scenario of an adversary who has observed a *subset* of all possible search tokens, as issued by the client under a fixed query distribution that is *unknown* to the adversary. From Observation 1, a token-response pair, (t',r'), can be seen as a *sample from the conditional probability distribution* $p_{T|R}(T|R=r')$. Thus, the first step of the attack is to partition the observed search tokens with respect to their returned responses, i.e., the conditional distribution they belong to, using the method of Section III.

The result of this partition gives a collection of multisets of search tokens. Each multiset is used to *estimate* the support size of the corresponding distribution. We denote with $\widehat{L}_{i,j}$ the *estimation* of the support size $L_i \cdot L_j$. We note here that some estimations should play a more central role in the overall reconstruction based on the fact that we have *observed more samples*. For example, the support size estimation of $p_{T|R}(T|R=r')$ from a sample of size 2 is less trustworthy than the support size estimation of $p_{T|R}(T|R=r'')$ from a sample of size $p_{T|R}(T|R=r'')$ from a sam

Reconstruction Algorithm. The goal of the proposed optimization is to assign values to the lengths L_0,\ldots,L_n so as to minimize the weighted sum of squared errors. One option for the error function is the difference between the two terms, i.e., $e_1(L_i,L_j)=(L_i\cdot L_j-\widehat{L}_{i,j})$. Another option for the error function is the logarithm of the ratio, i.e., $e_2(L_i,L_j)=\log\left((L_i\cdot L_j)/\widehat{L}_{i,j}\right)=\log(L_i)+\log(L_j)-\log(\widehat{L}_{i,j})$. If there is no sample to feed to the estimator to produce $\widehat{L}_{i,j}$, we assign

default value $\widehat{L}_{i,j}=1$, therefore the ratio in e_2 is well-defined since the denominator takes positive non-zero values. Notice that both e_1 and e_2 output 0 when the product of the unknowns is equal to the estimated quantity $\widehat{L}_{i,j}$. From experiments, we found that the error function of the $e_2(L_i,L_j)$ (log of ratio) has superior reconstruction quality in the majority of the cases compared to the error function $e_1(L_i,L_j)$. For simplicity, we define new unknowns $x_i=\log(L_i)$ for $i\in[0,n]$, which yields the following final unconstraint optimization problem:

$$\min_{x_0, \dots, x_n} \sum_{i=0}^n \sum_{j=i+1}^n w_{i,j} (x_i + x_j - \log(\widehat{L}_{i,j}))^2$$
 (3)

We set weight $w_{i,j} = \max\{\epsilon, |D_{i,j}|\}$, where ϵ is an arbitrarily small positive value and $|D_{i,j}|$ is the number of tokens used for estimation $\widehat{L}_{i,j}$. The values x_0, \ldots, x_n obtained from the solution of (3) are mapped to lengths as $L_i = 2^{x_i}$. As a final step, we scale the derived lengths L_0, \ldots, L_n to sum to $N = \beta - \alpha + 1$ (total range of the database values).

Theorem 2. The unconstrained quadratic optimization problem of Equation (3) with constant values $w_{i,j}$, $\hat{L}_{i,j}$, and unknown values x_i , is a convex function and has a unique solution.

The proof of Theorem 2 is in the Appendix. We derive the partial derivative with respect to x_i as:

$$\frac{\partial f}{\partial x_i} = \left(\sum_{j \neq i} 2w_{i,j}\right) x_i + \sum_{j \neq i} (2w_{i,j}) x_j - \left(\sum_{j \neq i} 2w_{i,j} \log(\widehat{L}_{i,j})\right).$$

We find the global minimum by setting all partial derivatives equal to zero. Our reconstruction method from range queries, RANGE-RECONSTRUCTION, is shown in Algorithm 2.

Algorithm 2: AGNOSTIC-RECONSTRUCTION-RANGE

```
Input: Multiset of range search tokens and their responses D = \{(t_1, r_1), (t_2, r_2) \dots, (t_m, r_m)\}; \text{ ordering of the database records } I = (id_0, \dots, id_{n-1}); \text{ endpoints } \alpha \text{ and } \beta \text{ of the database universe; arbitrary positive constant } \epsilon
Output: Approximate reconstruction \bar{v}_0, \dots, \bar{v}_{n-1}
1 for every unique response r in D do
2 Let id_i \in r be the identifier of r with minimum rank in I;
3 Let id_j \in r be the identifier of r with maximum rank in I;
4 Let D_{i,j+1} be the multiset of all the pairs in D with response r;
5 Let weight w_{i,j+1} = \max\{\epsilon, |D_{i,j+1}|^2\};
6 Run Algorithm 1 (MODULAR-ESTIMATOR) on the multiset of search tokens in D_{i,j+1} to output estimated support size \widehat{L}_{i,j+1};
7 end
8 Solve the system of linear equations below, obtained by setting the
```

```
\begin{bmatrix} \sum_{j\neq 0} 2w_{0,j} & 2w_{0,1} & \dots & 2w_{0,n} \\ 2w_{0,1} & \sum_{j\neq 1} 2w_{1,j} & \dots & 2w_{1,n} \\ \dots & \dots & \dots & \dots \\ 2w_{0,n} & 2w_{1,n} & \dots & \sum_{j\neq n} 2w_{j,n} \end{bmatrix} \begin{bmatrix} x_0 \\ x_1 \\ \dots \\ x_n \end{bmatrix} = \begin{bmatrix} \sum_{j\neq 0} 2w_{0,j} \log(\hat{L}_{0,j}) \\ \sum_{j\neq 1} 2w_{1,j} \log(\hat{L}_{1,j}) \\ \dots \\ \sum_{j\neq n} 2w_{n,j} \log(\hat{L}_{0,j}) \end{bmatrix}
```

```
9 Compute the approximated lengths as L_0=2^{x_0},\ldots,L_n=2^{x_n}; 10 Scale L_0,\ldots,L_n so as \sum_{i=0}^n L_i=\beta-\alpha+1; 11 Let v_{-1}=\alpha-1; 12 for i=0,\cdots,n-1 do 13 Let \tilde{v}_i=\tilde{v}_{i-1}+L_i; 14 end 15 return \tilde{v}_0,\ldots,\tilde{v}_{n-1};
```

partial derivatives of Eq. (3) equal to zero:

Comparison with Attack GENERALIZEDKKNO [27]. We first compare the accuracy of the reconstruction of our

attack, AGNOSTIC-RECONSTRUCTION-RANGE, to the accuracy of the state-of-the-art reconstruction attack GENERAL-IZEDKKNO, which is the the most general (i.e., with fewest assumptions, e.g. only uniform queries) of the three attacks proposed by Grubbs $\it et al.$ [27]. In this experiment, we generate $Q=10^4$ range queries uniformly at random from the values in universe $[\alpha,\beta]=[1,10^3].$ We generate the values of the encrypted $\it DB$ under various database densities. To assess the quality of the reconstruction, we use the $\it mean\ square\ error\ (MSE)$ and the mean of absolute error (MAE) between the original and the reconstructed database. We note here that MSE gives a $\it higher\ penalty\ to\ reconstructed\ values\ with\ larger\ error\ .$

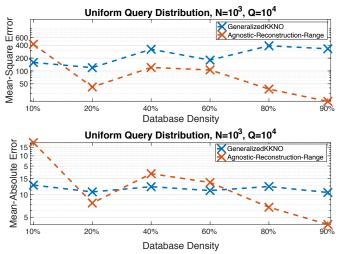


Fig. 10. Comparison between GENERALIZEDKKNO and our attack, AGNOSTIC-RECONSTRUCTION-RANGE, under the uniform query distribution.

Recall that our algorithm is (1) not tailored to work well on a specific query or data distribution and (2) distribution agnostic, i.e., does not need to know the data/query distribution. Hence, we would expect GeneralizedKKNO to have an inherent advantage in this experiment since it is specifically designed for uniform queries. The results of the experiment, shown in Figure 10, indicate that this is not the case: in terms of MSE, GeneralizedKKNO is $2.5\times$ to $17\times$ worse than our Agnostic-Reconstruction-Range for densities from 20% to 90%, and in terms of MAE GeneralizedKKNO is comparable with our Agnostic-Reconstruction-Range for densities from 15% to 75%.

We explain the experimental results as follows. The MAE quality metric is a first order statistic, therefore the large errors of GENERALIZEDKKNO are not penalized enough in the bottom plot of Figure 10. To explain why the performance of GENERALIZEDKKNO deteriorates, we note that this algorithm essentially maps the observed frequency to an expected frequency if the record were to have a fixed value. For dense databases, several records will appear together in many responses and as a result, will have very similar frequencies. This implies that multiple records map to the same plaintext value. The experiments confirm this behavior as GENERALIZEDKKNO tends to map multiple records to the same reconstructed value. To explain the outperformance

of GENERALIZEDKKNO in the sparse regime, recall that the support size of each conditional distribution is *the product* of a pair of distances between database values. When the database is sparse, such distances are larger, hence the support size grows quadratically with the distance. Thus, the adversary needs to see more samples than the tested ones to increase accuracy.

Evaluation on Short Range Queries. In practical data analysis applications, focused short range queries are more likely to occur than exploratory long queries. Also, a client who often issues long range queries would have limited benefits from outsourcing the database. Motivated by this observation, we have conducted experiments on short range queries. First, we explain how we generate short range query distributions and then we report on the experimental results.

Let |R| be the number of all possible range responses. Specifically we generate a query distribution that we call Short-Ranges(α, β) as follows: Generate a Beta(α, β) distribution and discretize into |R| equally spaced intervals. Recall that the cardinality of the universe of values is N. Then process the discretized values from left-to-right and add "noise" by multiplying each probability with a random number from [0, 1]divided by |R|. After applying a normalization step, assign in batches the "noisy" Beta (α, β) probabilities to queries as follows: assigns the first N probabilities to queries whose range is a single value; assign the next N-1 probabilities to queries whose range spans two values; continue up to the range query spanning the entire universe. This process gives higher probability to short range queries. The higher the value of parameter β , the larger the gap between the probabilities of short and long range queries. To understand how different Short-Ranges is from the uniform we note that for $N=10^3$. the mean length of a sampled range query under the uniform is 333, which corresponds to 33% of the universe size. The query distributions Short-Ranges(1,3), Short-Ranges(1,5), and Short-Ranges(1,20) have mean length of 142, 90, and 23, which correspond to 14.2%, 9%, and 2% of the universe, respectively.

In this evaluation, we chose parameter $\beta = \{3, 5, 20\}$ and $N=10^3$. The upper row of Figure 11 shows the heatmap of the probability distribution for these three parameterizations but for a smaller universe. The Y-axis, resp. X-axis, corresponds to the lower boundary, resp. upper boundary, and the coloring of each square represents the probability of issuing this range query. As one can see the "bright" high-probability areas are around the diagonal. The MSE plot in Figure 11 shows the behavior of AGNOSTIC-RECONSTRUCTION-RANGE under different database densities. The distribution Short-Ranges(1,20) is a case where one would expect the reconstruction algorithm to be challenged due to the fact that only a few records are returned in each response. Interestingly, our reconstruction in Short-Ranges(1,20) is *significantly better* than the other distributions. To explain this, recall that the length of the range queries is really small which implies that the adversary only observes a small number of responses. So even though a lot of the total $\binom{N+1}{2}$ conditional probability distributions will not observe any search token the small number of conditional distributions that are "active" will observe a enough samples to get a very

accurate estimation of their corresponding support size. The final step of the formulated convex optimization problem in Equation (3) combines the accurate estimations efficiently to derive the overall assignment of reconstructed values.

Evaluation on Queries Centered Around a Value. In this experiment we focus on range queries that are centered around a given value. Consider the real-world scenario of an encrypted database with medical data and assume that the client is a researcher who analyzes the medical profile of adolescents with asthma symptoms. We expect the majority of range queries issued by the client on the age attribute to have values within or near range [13, 19] since this is the population of interest.

Inspired by the above scenario, we generate query distributions that we call Value-Centered(α, β), i.e., tailored to contain a specific value of the encrypted database. Similar to the generation process of the Short-Ranges query distributions, we discretize a beta pdf and multiply each probability of the pmf with a random number from [0,1] divided by |R| and as a final step, we normalize. The difference from the previous experiment is how we assign the resulting probabilities to range queries. For Value-Centered we choose uniformly at random a value v_1' of the underlying database. Processing again the probabilities-to-be-assigned from left to right, we assign the first batch of probabilities to the range queries that return the chosen value v'_1 . As the next step, we sample without replacement another value v_2' from the database and assign the next batch of probabilities to the ranges that return v_2' . This process continues until we have processed all n database values and we finally assign the remaining probabilities to the remaining range queries. The lower row of Figure 11 shows the heatmap of these distribution. The "bright rectangles" show that the range queries are "centered" around the value on the upper left corner of the rectangle. The ranges generated with Value-Centered(1,3) better explore the universe of values which allows our reconstruction attacks to achieve the smallest reconstruction error. The case of Value-Centered(1,10) assigns most of the high probabilities to a subset of the ranges that contain a single value therefore the majority of the universe is rarely explored. We report here that 14 out of the 120 runs of the Value-Centered(1,10) were unsuccessful because the queries did not explore the universe sufficiently. In general the query distribution Value-Centered(α, β) is makes the reconstruction more challenging than the previous distribution, a fact that is also supported by the observed MSE which is $100 \times \text{larger}$ than the previous experiment. This reconstruction error can potentially be reduced by adding a small set of queries of exploratory nature scattered over the universe of values.

B. Reconstruction from k-NN Queries

In this subsection, we first discuss the limitations of the reconstruction attack ATTACKUNORDERED from k-NN queries by Kornaropoulos $et\ al.$ [34]. Next, we introduce our method, which is scalable and supports reconstructions beyond uniform query distributions. Finally, we present experiments about the performance of our attack on synthetic and real-world datasets.

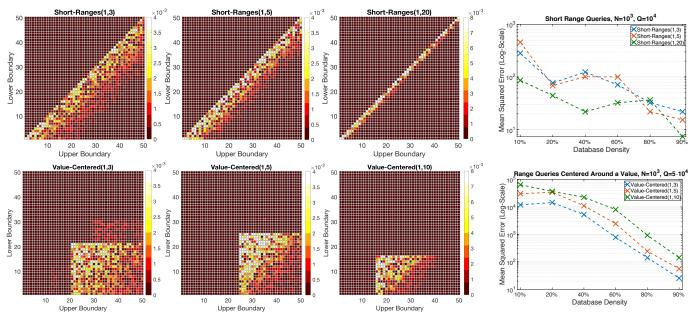


Fig. 11. Performance of our attack, AGNOSTIC-RECONSTRUCTION-RANGE, under parameterizations of query distributiona Short-Ranges and Value-Centered.

The two new ingredients of our reconstruction algorithm are: (1) use of support size estimators to compute an estimate of the length of each Voronoi segment without any assumption about the underlying query distribution; and (2) formulation of an optimization problem that outputs a minimal distortion of the estimated lengths so as to transform them to a valid Voronoi diagram to overcome the fact that the estimated lengths of Voronoi segments are not always geometrically consistent.

Overview of ATTACKUNORDERED [34]. An insight from [34] is that even when the adversary observes all the possible queries, or else knowns the exact length of each Voronoi segment, it is impossible to achieve exact reconstruction of the encrypted database (see Theorem 2 in [34]). This is because there are arbitrarily many value assignments that have the same Voronoi diagram which implies that the reconstruction error comes from the combination of (1) the length estimation errors and (2) the choice of a reconstruction among the many valid ones. First, ATTACKUNORDERED estimates the length of a Voronoi segment LEN $(\{id_i, \ldots, id_{i+k-1}\})$ as the frequency of a response $\{id_i, \ldots, id_{i+k-1}\}$ multiplied by the size of the universe of queries. This simple estimator is accurate under the assumption that the queries are generated uniformly at random. As shown in [34], any set of values that implies the observed Voronoi diagram satisfies three families of constrains:

- ordering constraints, i.e., $v_i < v_{i+1}$,
- bisector constrains, i.e., $(v_i + v_j)/2 = b_{i,j}$, and
- boundary constraints, i.e., $\alpha < v_0$ and $v_{n-1} < \beta$.

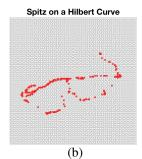
All the above constrains form a feasible region \mathcal{F} of potential reconstructions, which is geometrically expressed as a k-dimensional convex polytope.

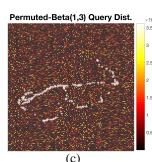
Limitations of ATTACKUNORDERED [34]. We identify here some limitations of the approach in [34] and later show how to overcome them. The length estimation in ATTACK-UNORDERED can be performed *solely with the access-pattern*

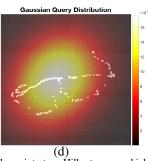
leakage, hence even though the adversary observes a wealth of information from the search-pattern, this information is not utilized. Also, algorithm ATTACKUNORDERED provides rigorous guarantees about the quality of the reconstruction, but this precision comes with a price. The experiments of [34] show that for a successful reconstruction, it is preferable to have (1) a large number of queries and (2) a small number of neighbors returned, k. Finally, the number of queries must be large enough so as the estimated lengths are so accurate that they define a Voronoi diagram without any modification. As an example, to achieve a reconstruction on the real-world Spitz dataset, the experiments in [34] observed more than 250 million queries. The proposed approach in this paper achieves a reconstruction on the same dataset with 2.5 million queries, a 100× smaller sample size. Overall, the exact approach of ATTACKUNORDERED [34] either succeeds with great accuracy or fails and outputs nothing. Additionally the technique in [34] requires the explicit computation of the feasible region by computing the vertices of the feasible region \mathcal{F} which requires time that is linear to the number of vertices of \mathcal{F} . We note that a k-dimensional convex polytope has $O(2^k)$ vertices, therefore such an approach does not scale well to larger k values. Our new approach overcomes both of the above limitations and utilizes the search-pattern leakage.

Our Reconstruction Algorithm. Algorithm 3 (AGNOSTIC-RECONSTRUCTION-KNN) outlines our reconstruction attack from k-NN queries. A key insight of this algorithm is using the search-pattern leakage to estimate the length of each Voronoi segment under an any arbitrary query distribution. We build on the attack in [34] and extend it into two new directions. Instead of expecting a number of queries large enough to accurately estimate a valid Voronoi diagram, we compute the minimum distortion for each estimated length so as the new "augmented" set of lengths comprise a valid Voronoi diagram. We achieved









(a) (b) (c) (d) Fig. 12. Real-world dataset Spitz of a privacy-sensitive geolocation trace: (a) data for Otober 1-31, 2009; (b) mapping of the points to a Hilbert curve which reduces the 2D data to 1D; (c) query distribution under attack, which consists of a permutation of a discretized Beta (α, β) distribution; (d) another query distribution under attack, which is a Gaussian centered at the city of Hannover, Germany.

this by adding distortion variables to the offset variables of [34] and introducing a convex optimization problem where the feasible region formulation from [34] forms the set of inequality constraints and the objective function expresses the minimization of the distortion. Finally, in order to scale to larger values of k, we don't require the explicit construction of the feasible region and instead output a reconstruction from the feasible region of the augmented Voronoi diagram.

Observation 1 from Section III shows that an adversary with a sample D of search tokens and their responses can partition D with respect to each of the n-k+1 possible responses and form a collection of samples from the conditional probability distributions. From Remark 3 we know that the support size of a conditional probability distribution is the length of the corresponding Voronoi segment. Our algorithm deploys the MODULAR-ESTIMATOR to acquire an estimation of the length of each Voronoi segment without any assumptions about the query distribution, see Lines 2-6 in AGNOSTIC-RECONSTRUCTION-KNN. After this step the estimated lengths, i.e., $\hat{l} = (\hat{L}_0, \ldots, \hat{L}_{n-k})$ are treated as constants.

We define one distortion variable δ_i per estimated length \widehat{L}_i , for $i \in [0, n-k]$. We derive the value assignment of these variables by solving a quadratic minimization problem where the objective function is the sum of the squares of δ_i , i.e., $\min \sum_{i=0}^{n-k} \delta_i^2$. This design choice captures our goal to compute the smallest possible distortion. We follow the footsteps of [34] and express the space of valid reconstructions with respect to offsets ξ_i from bisectors. Overall the optimization formulation has n-k+1 unknowns for the distortion variables $\vec{\delta} = (\delta_0, \dots, \delta_{n-k})$ and k unknowns for the offset variables $\vec{\xi} = (\xi_0, \dots, \xi_{k-1})$, so a total of n+1 unknowns. The above objective function can be written as $\vec{x}^T M \vec{x}$, where \vec{x} is the column vector from the concatenation of $\vec{\delta}$ and $\vec{\xi}$, and M is an all-zero matrix except the first n-k+1 elements of the main diagonal which have value 1. Since the matrix M is positive semidefinite, the objective function is a convex function.

Additionally the assignment of $\vec{\delta}$ and $\vec{\xi}$ should be such that the collection of augmented lengths, i.e., $\widehat{L}_i + \delta_i$ for $i \in [0, n-k]$, forms a Voronoi diagram. To express this goal we form four type of linear constraints for the optimization problem. The first type of constraints is the ordering constraints. These constraints can be written as $A \cdot [\vec{\delta}, \vec{\xi}]^T \leq B \cdot \hat{l}$, where A is $(n-1) \times (n+1)$ matrix of constants and B is $(n-1) \times (n-k+1)$

matrix of constants. These matrices can be derived from the analytical formulas of Lemma 1 in the Appendix. The second type of constraints is the boundary constraints which guarantee that $\alpha < v_0$ and $v_{n-1} < \beta$, see Lemma 2 in the Appendix for the analytical formula. The third type of constraints guarantees that the offsets are positive, i.e., $\xi \geq 0$. Finally the fourth type of constraints is an equality constraint that guarantees that the augmented lengths sum to N, i.e., $\sum_{i=0}^{n-k} (\widehat{L}_i + \delta_i) = N$.

Algorithm 3: AGNOSTIC-RECONSTRUCTION-KNN

Input: A multiset of k-NN search tokens and their responses $D = \{(t_1, r_1), (t_2, r_2) \dots, (t_m, r_m)\}$, the ordering of the records $I = (id_0, \dots, id_{n-1})$, as well as α, β, N

Output: Approximate Reconstruction $\tilde{v}_0, \dots, \tilde{v}_{n-1}$

- 1 Compute the left-to-right ordering S of the responses, i.e., the Voronoi segments, using the ordering I of the records.;
- 2 for every r_i in S from left-to-right do
 - Define D_i as the mulitset with tokens from D with response r_i ;
- 4 Call MODULAR-ESTIMATOR with input the multiset of tokens D_i and store the estimated support size as \hat{L}_i ;
- end
- 6 Define the vector of estimated lengths $\hat{l} \leftarrow (\hat{L}_0, \dots, \hat{L}_{n-k});$
- 7 Solve the following convex optimization problem with unknowns the vector of distortions $\vec{\delta}$ and the vector of offsets $\vec{\xi}$:

$$\begin{split} \min_{\vec{\delta}, \vec{\xi}} & \sum_{i=0}^{N-K} \delta_i^2 \\ \text{s.t.} & A \cdot \begin{bmatrix} \vec{\delta} \\ \vec{\xi} \end{bmatrix} \leq B \cdot \hat{l}, \qquad \text{(ordering constraint)} \\ & a_l^T \cdot \begin{bmatrix} \vec{\delta} \\ \vec{\xi} \end{bmatrix} \leq b_l \cdot \hat{l}, \qquad \text{(lower boundary constraint)} \\ & a_u^T \cdot \begin{bmatrix} \vec{\delta} \\ \vec{\xi} \end{bmatrix} \leq b_u \cdot \hat{l}, \qquad \text{(upper boundary constraint)} \\ & \vec{\xi} \geq 0, \qquad \text{(positive offsets constraint)} \\ & \vec{\delta}^T \hat{l} = N, \qquad \text{(sum of augmented lengths)} \end{split}$$

where A and B are matrices of constant terms derived from the ordering constraints of Lemma 1, a_l , b_l are vectors of constant terms for the lower boundary constraint derived from Lemma 2, and a_u , b_u are vectors of constant terms for the upper boundary constraint derived from Lemma 2;

- 8 From the distortion vector $\vec{\delta}$ returned from the optimization problem and the estimated lengths \hat{l} we compute the augmented Voronoi diagram;
- 9 Given the above Voronoi diagram and the offset vector $\vec{\delta}$ returned from the optimization problem we derive the reconstructed database by substituting on the formulas of Lemma 5 in [34];
- 10 return $\tilde{v}_0, ..., \tilde{v}_{n-1}$;

Evaluation on the Spitz Dataset. In this experiment, we evaluate the performance of AGNOSTIC-RECONSTRUCTION-KNN on a public real-world data set (also used in [34])

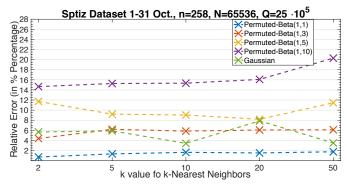


Fig. 13. Absolute relative error of AGNOSTIC-RECONSTRUCTION-KNN for varying query distributions on the Spitz dataset.

containing the geolocation of politician Malte Spitz. As in [34], we consider the geolocation data for the period October 1 to 31, 2009 and reduce the 2D data to 1D by deploying a Hilbert curve of order 8. The resulting discretized curve has universe of size N=65536 and the dataset has size n=258. The data is shown on a super-imposed map in Figure 12(a) and its mapping on a Hilbert curve is in Figure 12(b). The deployed query distribution is a discretized beta for varying parameters, similar to the experiments of the previous subsection but without any noise, i.e., permuted over the universe of queries. We illustrate this Permuted-Beta(α , β) query distribution with a heatmap on the superimposed data in Figure 12(c). Finally we test a Gaussian query distribution with mean centered at the city of Hannover in Germany and it is illustrated in Figure 12 (d).

The number of queries that the adversary observed is set to $Q=25\cdot 10^5$ which is $100\times$ smaller sample size than the experiments conducted in [34]. Each attack was mounted 50 times and Figure 13 presents the average absolute relative error. Due to the new design of our reconstruction attack we were able to scale it to k=50 an experiment that is not feasible from the approach followed in [34]. As it is expected the power-law like distribution Permuted-Beta(1,10) is the hardest to reconstruct due to the skewness and the sample size. Nevertheless the relative error ranges from 15% to 20% in this challenging scenario. The reconstruction under the Gaussian query distribution is accurate across all values of k.

Evaluation on Synthetic Dataset. We generated synthetic databases under varying densities and query distributions for $N=10^3$ and $k=\{2,5,10,20,50\}$. Figure 14 shows the average of the mean absolute error of 100 repetitions with $Q=10^5$. Note that for sparse databases, the distances between the values are larger, hence the offset variables have "more room" to deviate, which increases the size of the feasible region and as a result, the number of possible valid reconstructions. Another factor that increases the size of the feasible region is the increase of the value k, an intuition confirmed by the MAE for k=50 even for the uniform case Permuted-Beta(1,1) which is easier to reconstruct. For densities larger than 20%, the reconstruction is usually within a distance of 20 from the plaintext value for all the tested query distributions.

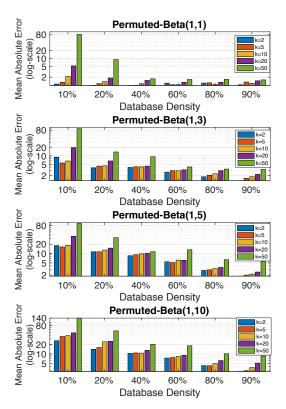


Fig. 14. Performance of AGNOSTIC-RECONSTRUCTION-KNN for varying query distributions on synthetic data.

V. RELATED WORK

For encrypted single-keyword search [4], [9], [11], [15], [23], [32], [41], [43] the access pattern leakage of some leakage profiles is vulnerable to query recovery attacks, as opposed to the encrypted values. Specifically, Islam et al. [30], Cash et al. [8], and Zhang et al. [45] give query-recovery attacks under various assumptions. Encrypted systems with more expressive queries [39] rely on different cryptographic primitives, e.g., order-preserving encryption, and are vulnerable to data-recovery attacks [20], [28], [38] using only the setup leakage. In terms of efficiency there is a series of works [1], [2], [10], [16], [18] that study how the locality of searchable encryption affects the overall efficiency. We review in Section I state-of-the art attacks from pattern leakage of range queries [27], [33], [35] and k-NN queries [34]. Recent work improves the asymptotic complexity of reconstruction from range queries under uniform query distribution or observation of all possible queries [37].

VI. CONCLUSION

This paper gives the first attacks on range queries and k-NN queries on encrypted databases that reconstruct the plaintext values without any assumptions about the query or the data distribution. Before our attacks, it was unclear whether such a general leakage-based reconstruction is possible as all previous approaches relied either on the uniform query distribution assumption or the assumption that the adversary knows both the query and the data distribution. Our generalization is achieved via a synergetic analysis of both access pattern and search pattern leakage. Experimental results demonstrate

 $^{^1}www.zeit.de/datenschutz/malte-spitz-data-retention\\$

that an attacker can achieve accurate reconstruction under a wide variety of skewed query distributions and under various database densities without parametrizing the algorithms and without access to any auxiliary information.

REFERENCES

- G. Asharov, M. Naor, G. Segev, and I. Shahaf, "Searchable Symmetric Encryption: Optimal Locality in Linear Space via Two-dimensional Balanced Allocations," in *Proc. of the 48th ACM STOC*, 2016, pp. 1101– 1114.
- [2] G. Asharov, G. Segev, and I. Shahaf, "Tight Tradeoffs in Searchable Symmetric Encryption," in *Proc. of the 38th CRYPTO*, 2018, pp. 407–436.
- [3] T. Batu, L. Fortnow, R. Rubinfeld, W. D. Smith, and P. White, "Testing that Distributions are Close," in *Proc. of the 41st IEEE FOCS*, 2000, pp. 259–260
- [4] R. Bost, "∑οφος: Forward Secure Searchable encryption," in Proc. of the 23rd ACM CCS, 2016, pp. 1143–1154.
- [5] J. Bunge and M. Fitzpatrick, "Estimating the Number of Species: A Review," *Journal of the American Statistical Association*, vol. 88, no. 421, pp. 364–373, 1993.
- [6] K. P. Burnham and W. S. Overton, "Estimation of the Size of a Closed Population when Capture Probabilities vary Among Animals," *Biometrika*, vol. 65, no. 3, pp. 625–633, 1978.
- [7] —, "Robust Estimation of Population Size When Capture Probabilities Vary Among Animals," *Ecology*, vol. 60, no. 5, pp. 927–936, 1979.
- [8] D. Cash, P. Grubbs, J. Perry, and T. Ristenpart, "Leakage-Abuse Attacks Against Searchable Encryption," in *Proc. of the 22nd ACM CCS*, 2015, pp. 668–679.
- [9] D. Cash, J. Jaeger, S. Jarecki, C. S. Jutla, H. Krawczyk, M. Rosu, and M. Steiner, "Dynamic Searchable Encryption in Very-Large Databases: Data Structures and Implementation," in *Proc. of the 21st NDSS*, 2014.
- [10] D. Cash and S. Tessaro, "The Locality of Searchable Symmetric Encryption," in *Proc. of the 33rd EUROCRYPT*, 2014, pp. 351–368.
- [11] J. G. Chamani, D. Papadopoulos, C. Papamanthou, and R. Jalili, "New Constructions for Forward and Backward Private Symmetric Searchable Encryption," in *Proc. of the 25th ACM CCS*, 2018, pp. 1038–1055.
- [12] A. Chao and C.-H. Chiu, Species Richness: Estimation and Comparison. American Cancer Society, 2016, pp. 1–26.
- [13] M. Chase and S. Kamara, "Structured encryption and controlled disclosure," in *Proc. of the 16th ASIACRYPT*, 2010.
- [14] H. Chen, I. Chillotti, Y. Dong, O. Poburinnaya, I. Razenshteyn, and M. S. Riazi, "SANNS: Scaling Up Secure Approximate k-Nearest Neighbors Search," Cryptology ePrint Archive, Report 2019/359, 2019, https://eprint.iacr.org/2019/359.
- [15] R. Curtmola, J. A. Garay, S. Kamara, and R. Ostrovsky, "Searchable Symmetric Encryption: Improved Definitions and Efficient Constructions," in *Proc. of the 13th ACM CCS*, 2006, pp. 79–88.
- [16] I. Demertzis, D. Papadopoulos, and C. Papamanthou, "Searchable encryption with optimal locality: Achieving sublogarithmic read efficiency," in *Proc. of the 38th CRYPTO*, 2018, pp. 371–406.
- [17] I. Demertzis, S. Papadopoulos, O. Papapetrou, A. Deligiannakis, and M. Garofalakis, "Practical Private Range Search Revisited," in *Proc. of ACM SIGMOD*, 2016, pp. 185–198.
- [18] I. Demertzis and C. Papamanthou, "Fast Searchable Encryption With Tunable Locality," in *Proc. of ACM SIGMOD*, 2017, pp. 1053–1067.
- [19] I. Diakonikolas, T. Gouleakis, J. Peebles, and E. Price, "Collision-based Testers are Optimal for Uniformity and Closeness," *Electronic Colloquium on Computational Complexity (ECCC)*, vol. 23, p. 178, 2016.
- [20] F. B. Durak, T. M. DuBuisson, and D. Cash, "What Else is Revealed by Order-Revealing Encryption?" in *Proc. of the 23rd ACM CCS*, 2016, pp. 1155–1166.
- [21] B. Efron and R. Thisted, "Estimating the Number of Unseen Species: How Many Words Did Shakespeare Know?" *Biometrika*, vol. 63, no. 3, pp. 435–447, 1976.
- [22] S. Faber, S. Jarecki, H. Krawczyk, Q. Nguyen, M. Rosu, and M. Steiner, "Rich Queries on Encrypted Data: Beyond Exact Matches," in *Proc. of the 20th ESORICS*, 2015, pp. 123–145.
- [23] B. Fuller, M. Varia, A. Yerukhimovich, E. Shen, A. Hamlin, V. Gadepally, R. Shay, J. D. Mitchell, and R. K. Cunningham, "SoK: Cryptographically Protected Database Search," in *Proc. of the 38th IEEE S&P*, 2017, pp. 172–191.

- [24] A. Gandolfi and C. C. A. Sastri, "Nonparametric estimations about species not observed in a random sample," *Milan Journal of Mathematics*, vol. 72, no. 1, pp. 81–105, Oct 2004.
- [25] O. Goldreich, Introduction to Property Testing. Cambridge University Press, 2017.
- [26] O. Goldreich and D. Ron, "On Testing Expansion in Bounded-Degree Graphs," *Electronic Colloquium on Computational Complexity (ECCC)*, vol. 7, no. 20, 2000.
- [27] P. Grubbs, M. Lacharité, B. Minaud, and K. G. Paterson, "Learning to Reconstruct: Statistical Learning Theory and Encrypted Database Attacks," in *Proc. of the 40th IEEE S&P*, 2019, pp. 496–512.
- [28] P. Grubbs, K. Sekniqi, V. Bindschaedler, M. Naveed, and T. Ristenpart, "Leakage-Abuse Attacks against Order-Revealing Encryption," in *Proc. of the 38th IEEE S&P*, 2017, pp. 655–672.
- [29] B. Harris, "Statistical Inference in the Classical Occupancy Problem Unbiased Estimation of the Number of Classes," *Journal of the American Statistical Association*, vol. 63, no. 323, pp. 837–847, 1968.
- [30] M. S. Islam, M. Kuzu, and M. Kantarcioglu, "Access Pattern Disclosure on Searchable Encryption: Ramification, Attack and Mitigation," in *Proc.* of the 19th NDSS, 2012.
- [31] S. Kamara and T. Moataz, "Boolean Searchable Symmetric Encryption with Worst-Case Sub-linear Complexity," in *Proc. of the 36th EURO-CRYPT*, 2017, pp. 94–124.
- [32] S. Kamara, C. Papamanthou, and T. Roeder, "Dynamic Searchable Symmetric Encryption," in *Proc. of the 19th ACM CCS*, 2012, pp. 965– 976
- [33] G. Kellaris, G. Kollios, K. Nissim, and A. O'Neill, "Generic Attacks on Secure Outsourced Databases," in *Proc. of the 23rd ACM CCS*, 2016, pp. 1329–1340.
- [34] E. M. Kornaropoulos, C. Papamanthou, and R. Tamassia, "Data Recovery on Encrypted Databases With k-Nearest Neighbor Query Leakage," in Proc. of the 40th IEEE S&P, 2019.
- [35] M. S. Lacharité, B. Minaud, and K. G. Paterson, "Improved reconstruction attacks on encrypted data using range query leakage," in *Proc. of the* 39th IEEE S&P, 2018, pp. 1–18.
- [36] R. C. Lewontin and T. Prout, "Estimation of the Number of Different Classes in a Population," *Biometrics*, vol. 12, no. 2, pp. 211–223, 1956.
- [37] E. A. Markatou and R. Tamassia, "Full Database Reconstruction with Access and Search Pattern Leakage," Cryptology ePrint Archive, Report 2019/395, 2019, https://eprint.iacr.org/2019/395.
- [38] M. Naveed, S. Kamara, and C. V. Wright, "Inference Attacks on Property-Preserving Encrypted Databases," in *Proc. of the 22nd ACM CCS*, 2015, pp. 644–655.
- [39] R. A. Popa, C. M. S. Redfield, N. Zeldovich, and H. Balakrishnan, "CryptDB: Protecting Confidentiality with Encrypted Query Processing," in *Proc. of the 23rd ACM SOSP*, 2011, pp. 85–100.
- [40] M. H. Quenouille, "Approximate Tests of Correlation in Time-Series," Journal of the Royal Statistical Society. Series B (Methodological), vol. 11, no. 1, pp. 68–84, 1949.
- [41] D. X. Song, D. A. Wagner, and A. Perrig, "Practical Techniques for Searches on Encrypted Data," in *Proc. IEEE S&P*, 2000, pp. 44–55.
- [42] A. Stam, "Statistical Problems in Ancient Numismatics," Statistica Neerlandica, vol. 41, no. 3, pp. 151–174.
- [43] E. Stefanov, C. Papamanthou, and E. Shi, "Practical Dynamic Searchable Encryption with Small Leakage," in *Proc. of the 21st NDSS*, 2014.
- [44] G. Valiant and P. Valiant, "Estimating the Unseen: Improved Estimators for Entropy and Other Properties," J. ACM, vol. 64, no. 6, pp. 37:1–37:41, Oct. 2017.
- [45] Y. Zhang, J. Katz, and C. Papamanthou, "All Your Queries Are Belong to Us: The Power of File-Injection Attacks on Searchable Encryption," in *Proc. of the 25th USENIX Security*, 2016, pp. 707–720.

VII. APPENDIX

Proof of Theorem 2: We first show that the function in equation (3) is convex. Notice that the inner functions, i.e. $(x_i + x_j - \log(\widehat{L}_{i,j}))$, can be interpreted as convex functions, i.e. strict equality in the definition of convexity, and their composition with the quadratic function, i.e. $(x_i + x_j - \log(\widehat{L}_{i,j}))^2$, output a convex function. Furthermore it is known that the non-negative weighted sum of convex function preserves convexity which means that the function of (3) is convex. Due to convexity of (3)

every local minima is global. The next step is to show that there exists a unique solution. Notice that the following matrix of coefficients M derived from the partial derivatives, also appears in Line 8 of Algorithm Agnostic-Reconstruction-Range, and is symmetric.

$$M = \begin{bmatrix} \sum_{j \neq 0} 2w_{0,j} & 2w_{0,1} & \dots & 2w_{0,n} \\ 2w_{0,1} & \sum_{j \neq 1} 2w_{1,j} & \dots & 2w_{1,n} \\ \dots & \dots & \dots & \dots \\ 2w_{0,n} & 2w_{1,n} & \dots & \sum_{j \neq n} 2w_{j,n} \end{bmatrix}$$

If we show that $\vec{y}^T M \vec{y} > 0$ for all vectors $\vec{y} \neq 0$, then the matrix is positive definite which implies that there is a unique solution. We want to show $\vec{y}^T M y > 0$. Thus:

$$\vec{y}^T M y > 0 \Rightarrow 2\vec{y}^T \frac{1}{2} M y > 0 \Rightarrow \vec{y}^T \frac{1}{2} M y > 0 \Rightarrow$$

$$\vec{y}^T \cdot \begin{bmatrix} \sum_{j \neq 0} w_{0,j} & w_{0,1} & \dots & w_{0,n} \\ w_{0,1} & \sum_{j \neq 1} w_{1,j} & \dots & w_{1,n} \\ \dots & \dots & \dots & \dots \\ w_{0,n} & w_{1,n} & \dots & \sum_{j \neq n} w_{j,n} \end{bmatrix} \cdot \vec{y} > 0 \Rightarrow$$

$$\begin{bmatrix} y_0 \left(\sum_{j \neq 0} w_{0,j} \right) + \sum_{j \neq 0} y_j w_{0,j} & \dots & y_n \left(\sum_{j \neq n} w_{j,n} \right) + \sum_{j \neq n} y_j w_{j,n} \right] \cdot \vec{y} > 0 \Rightarrow$$

$$\sum_{i=0}^n \left(y_i^2 \left(\sum_{j \neq i} w_{i,j} \right) + y_i \sum_{j \neq i} y_j w_{i,j} \right) > 0 \Rightarrow$$

$$\sum_{0 \leq i < j \leq n} \left(w_{i,j} (y_i^2 + y_j^2) \right) + \sum_{0 \leq i < j \leq n} (2y_i y_j w_{i,j}) > 0 \Rightarrow$$

$$\sum_{0 \leq i < j \leq n} w_{i,j} \left(y_i^2 + y_j^2 + 2y_i y_j \right) > 0 \Rightarrow$$

$$\sum_{0 \leq i < j \leq n} w_{i,j} \left(y_i^2 + y_j^2 + 2y_i y_j \right) > 0 \Rightarrow$$

, which is true since w_i, j is always positive.

On the derivation of the Jackknife Estimators. Let m be the number of queries, k be the order of the jackknife estimator, d be the number of observed distinct queries, and $F=(f_1,\ldots,f_m)$ be the fingerprint of sample D of queries. The formulation of the bias corrected jackknife estimator $\widehat{N}_{J(k)}$ of order k is given by:

$$\lambda_{m-j} = d - {m \choose j}^{-1} \sum_{t=1}^{j} {m-t \choose j-t} f_t,$$

$$\widehat{N}_{J(k)} = \frac{1}{k!} \left(m^k d + \sum_{j=1}^{k} (-1)^j {k \choose j} (m-j)^k \lambda_{m-j} \right).$$

Proof of Lemma 2. We replace every L_i with the term $L_i + \delta_i$ so as to consider the distortion variables $\delta_0, \ldots, \delta_{n-k}$ we get: $\xi_0 - \delta_0 \leq L_0$

Lower Boundary Constraint: Using Lemma 5 from [34]:

$$\begin{split} \alpha < v_0 \Rightarrow \alpha \leq b_{0,k} - \xi_0 \Rightarrow \xi_0 \leq b_{0,k} - \alpha \\ \Rightarrow \xi_0 \leq \mathsf{Len}(\{id_0, \dots, id_{k-1}\}) \Rightarrow \xi_0 \leq L_0 \end{split}$$

Upper Boundary Constraint:

• if $k \leq n-1 < 2k$: Using Lemma 5 from [34] we get, $v_{n-1} = b_{(n-1) \bmod k, (n-1) \bmod k} + \xi_{(n-1) \bmod k} \Rightarrow v_{n-1} = b_{(n-1) \bmod k, n-1} + \xi_{(n-1) \bmod k} \Rightarrow v_{n-1} = \left(\alpha + \sum_{j=0}^{n-k-1} \operatorname{Len}(id_j, \dots, id_{j+k-1})\right) + \xi_{(n-1) \bmod k} \Rightarrow v_{n-1} = \left(\alpha + \sum_{j=0}^{n-k-1} L_j\right) + \xi_{(n-1) \bmod k}$

The upper boundary constraint is $v_{n-1} < \beta$.

$$\begin{split} v_{n-1} < \beta \Rightarrow \\ \left(\alpha + \sum_{j=0}^{n-k-1} \left(L_i + \delta_i\right)\right) + \xi_{(n-1) \bmod k} < \beta \Rightarrow \\ \xi_{(n-1) \bmod k} + \sum_{j=0}^{n-k-1} \delta_i < \beta - \alpha - \sum_{j=0}^{n-k-1} L_i \Rightarrow \\ \xi_{(n-1) \bmod k} + \sum_{j=0}^{n-k-1} \delta_i < \sum_{j=0}^{n-k} L_i - \sum_{j=0}^{n-k-1} L_i \Rightarrow \\ \xi_{(n-1) \bmod k} + \sum_{j=0}^{n-k-1} \delta_i < L_{n-k} \end{split}$$

• if $2k \leq n-1$: Using Lemma 5 from [34] we get, $v_{n-1} = (-1)^{\lfloor (n-1)/k-1 \rfloor} (b_{(n-1) \bmod k, ((n-1) \bmod k)+k} + \xi_{(n-1) \bmod k}) + \sum_{j=2}^{\lfloor (n-1)/k \rfloor} (-1)^{j+\lfloor (n-1)/k \rfloor} 2b_{((n-1) \bmod k)+(j-1)k, ((n-1) \bmod k)+jk} \Rightarrow v_{n-1} = (-1)^{\lfloor (n-1)/k-1 \rfloor} \xi_{(n-1) \bmod k} + + (-1)^{\lfloor (n-1)/k-1 \rfloor} b_{(n-1) \bmod k, ((n-1) \bmod k)+k} + + \sum_{j=2}^{\lfloor (n-1)/k \rfloor} (-1)^{j+\lfloor (n-1)/k \rfloor} 2b_{((n-1) \bmod k)+(j-1)k, ((n-1) \bmod k)+jk} \Rightarrow v_{n-1} = (-1)^{\lfloor (n-1)/k-1 \rfloor} \xi_{(n-1) \bmod k} + + (-1)^{\lfloor (n-1)/k-1 \rfloor} (\alpha + \sum_{j=0}^{((n-1) \bmod k)} Len(id_j, \dots, id_{j+k-1})) + + \sum_{j=2}^{\lfloor (n-1)/k \rfloor} 2(-1)^{j+\lfloor (n-1)/k \rfloor} \cdot \sum_{m=0}^{(((n-1) \bmod k)} Len(id_m, \dots, id_{m+k-1})) \Rightarrow v_{n-1} = (-1)^{\lfloor (n-1)/k-1 \rfloor} \xi_{(n-1) \bmod k} + + (-1)^{\lfloor (n-1)/k-1 \rfloor} \xi_{(n-1) \bmod k} + + (-1)^{\lfloor (n-1)/k-1 \rfloor} (\alpha + \sum_{j=0}^{((n-1) \bmod k)} L_j) + \sum_{j=0}^{\lfloor (n-1)/k \rfloor} (-1)^{j+\lfloor (n-1)/k \rfloor} \cdot \sum_{m=0}^{(((n-1) \bmod k)} L_m$ The upper boundary constraint is $v_{n-1} < \beta$.

$$(-1)^{\lfloor (n-1)/k-1\rfloor} \xi_{(n-1) \bmod k} + \\ + (-1)^{\lfloor (n-1)/k-1\rfloor} \left(\alpha + \sum_{j=0}^{(n-1) \bmod k} (L_j + \delta_j) + \\ + \sum_{j=2}^{\lfloor (n-1)/k-1\rfloor} 2(-1)^{j+\lfloor (n-1)/k\rfloor} \cdot \left(\sum_{m=0}^{((n-1) \bmod k)} (L_m + \delta_m) \right) < \beta \Rightarrow \\ (-1)^{\lfloor (n-1)/k-1\rfloor} \xi_{(n-1) \bmod k} + (-1)^{\lfloor (n-1)/k-1\rfloor} \sum_{j=0}^{(n-1) \bmod k} \delta_j + \\ + \sum_{j=2}^{\lfloor (n-1)/k\rfloor} 2(-1)^{j+\lfloor (n-1)/k\rfloor} \cdot \left(\sum_{m=0}^{((n-1) \bmod k)} \delta_m \right) \\ < \beta - (-1)^{\lfloor (n-1)/k-1\rfloor} \alpha - (-1)^{\lfloor (n-1)/k-1\rfloor} \sum_{j=0}^{(n-1) \bmod k} L_j \\ - \sum_{j=2}^{\lfloor (n-1)/k\rfloor} 2(-1)^{j+\lfloor (n-1)/k\rfloor} \cdot \left(\sum_{m=0}^{((n-1) \bmod k)} L_m \right)$$

Lemma 1. The ordering constraint $v_i < v_{i+1}$ can be expressed as a function of A) the offsets $\xi = (\xi_0, \dots, \xi_{k-1})$, B) the distortion of each Voronoi segment $\delta = (\delta_0, \dots, \delta_{n-k})$, and C) the lengths of a subset of Voronoi segments L_0, \dots, L_{n-k} . Specifically by using Lemma 8 from [34] we get the following cases:

• if $0 \le i < k-1$, then $v_i < v_{i+1}$ can be written as:

$$-\xi_i + \xi_{i+1} - \delta_{i+1} < c_{i,i+1}$$
, where $c_{i,i+1} = L_{i+1}$

• if i = k - 1, then $v_i < v_{i+1}$ can be written as:

$$- \ \xi_{k-1} - \xi_0 + \sum_{1 \leq l \leq k-1} \delta_l < c_{k-1,k}, \ \textit{where} \ \ c_{k-1,k} = - \sum_{1 \leq l \leq k-1} L_l$$

• if $k \le i < 2k - 1$, then $v_i < v_{i+1}$ can be written as:

$$\xi_{i \mod k} - \xi_{i \mod k+1} - \delta_{i \mod k+1} < c_{i,i+1}$$
, where $c_{i,i+1} = L_{i \mod k+1}$

• if i = 2k - 1, then $v_i < v_{i+1}$ can be written as:

$$\xi_{k-1} + \xi_0 - \delta_k - \sum_{1 \le l \le k} \delta_l < c_{2k-1,2k}, \text{ where } c_{2k-1,2k} = L_k + \sum_{1 \le l \le k} L_l$$

• if
$$2k \leq i < n-1$$
 and $(i+1) \mod k \neq 0$, then $v_i < v_{i+1}$ can be written as:
$$(-1)^{\lfloor i/k-1 \rfloor} (\xi_{i \mod k} - \xi_{(i+1) \mod k}) - (-1)^{\lfloor i/k-1 \rfloor} (\delta_{(i+1) \mod k}) - \sum_{2 \leq j \leq \lfloor i/k \rfloor} (-1)^{j+\lfloor i/k \rfloor} 2(\delta_{i \mod k+(j-1)k+1}) < c_{i,i+1}$$
, where $c_{i,i+1} = (-1)^{\lfloor i/k-1 \rfloor} L_{(i+1) \mod k} + \sum_{2 \leq j \leq \lfloor i/k \rfloor} (-1)^{j+\lfloor i/k \rfloor} 2L_{i \mod k+(j-1)k+1}$

$$\begin{array}{l} \bullet \ \ \textit{if} \ 2k \leq i < n-1 \ \textit{and} \ (i+1) \ \text{mod} \ k = 0, \ \textit{then} \ v_i < v_{i+1} \ \textit{can be written as:} \\ (-1)^{\lfloor i/k \rfloor + 1} (\xi_{i \ \text{mod} \ k} + \xi_{(i+1) \ \text{mod} \ k}) - (-1)^{\lfloor i/k \rfloor + 1} \Big(\sum_{1 \leq l \leq k} \delta_l \Big) - (-1)^{\lfloor i/k \rfloor + 1} (\delta_k) - \sum_{2 \leq j \leq \lfloor i/k \rfloor} (-1)^{j + \lfloor i/k \rfloor} 2(\delta_{jk}) < c_{i,i+1} \\ \\ \bullet \ \ \textit{where} \ c_{i,i+1} = (-1)^{\lfloor i/k \rfloor + 1} \left(\sum_{1 \leq l \leq k} L_l \right) + (-1)^{\lfloor i/k \rfloor + 1} L_k + \sum_{2 \leq j \leq \lfloor i/k \rfloor} (-1)^{j + \lfloor i/k \rfloor} 2L_{jk} \\ \end{array}$$

The first three cases the term $c_{i,i+1}$ consists of the length of a single Voronoi segment. For the fourth case the term $c_{i,i+1}$ is a linear combination of 2k-1 length terms. For the fifth case the term $c_{i,i+1}$ is a linear combination of at most $\lfloor (n-1)/k \rfloor$ length terms. Finally for the last case $c_{i,i+1}$ is a linear combination of at most $\lfloor (n-1)/k \rfloor + k$ length terms.

Lemma 2. The boundary constraints $\alpha < v_0$ and $v_{n-1} < \beta$ can be expressed as a function of A) the offsets $\xi =$ (ξ_0,\ldots,ξ_{k-1}) , B) the distortion of each Voronoi segment $\delta=(\delta_0,\ldots,\delta_{n-k})$, and C) the lengths of a subset of Voronoi segments L_0, \ldots, L_{n-k} . Specifically we have the following cases

• for the lower boundary

$$\xi_0 - \delta_0 \le c_l$$
, where $c_l = L_0$

• for the upper boundary -if $k \le n - 1 < 2k$:

$$\xi_{(n-1) \bmod k} + \sum_{j=0}^{n-k-1} \delta_i < c_u$$
, where $c_u = L_{n-k}$

-if $2k \le n - 1$:

$$(-1)^{\lfloor (n-1)/k-1 \rfloor} \xi_{(n-1) \bmod k} + (-1)^{\lfloor (n-1)/k-1 \rfloor} \sum_{j=0}^{(n-1) \bmod k} \delta_j + \sum_{j=2}^{\lfloor (n-1)/k \rfloor} 2(-1)^{j+\lfloor (n-1)/k \rfloor} \cdot \left(\sum_{m=0}^{((n-1) \bmod k)} \delta_m \right) < c_u$$

$$, \textit{ where } c_u = \beta - (-1)^{\lfloor (n-1)/k - 1 \rfloor} \alpha - (-1)^{\lfloor (n-1)/k - 1 \rfloor} \sum_{j=0}^{(n-1) \bmod k} L_j - \sum_{j=2}^{\lfloor (n-1)/k \rfloor} 2(-1)^{j + \lfloor (n-1)/k \rfloor} \cdot \left(\sum_{m=0}^{((n-1) \bmod k)} L_m \right)$$

Proof of Lemma 1: The proof is derived from Lemma 8 in [34] by substituting L_i with $(L_i + \delta_i)$ for $i \in [0, n - k]$.

```
Jackknife Estimators.
         \hat{N}_{J(4)} = d + \frac{4m - 10}{m} f_1 - \frac{6m^2 - 36m + 55}{(m - 1)m} f_2 + \frac{4m^3 - 42m^2 + 148m - 175}{(m - 1)(m - 2)} f_3 - \frac{(m - 4)^4}{(m - 3)(m - 2)(m - 1)m} f_4
\hat{N}_{J(5)} = d + \frac{5m - 15}{m} f_1 - \frac{10m^2 - 70m + 125}{m(m - 1)} f_2 + \frac{10m^3 - 120m^2 + 485m - 660}{m(m - 1)(m - 2)} f_3 - \frac{(m - 4)^5 - (m - 5)^5}{m(m - 1)(m - 2)(m - 3)} f_4 + \frac{(m - 5)^5}{(m - 4)(m - 3)(m - 2)(m - 1)m} f_5
\hat{N}_{J(6)} = d + \frac{6m - 21}{m} f_1 - \frac{15m^2 - 120m + 245}{m(m - 1)} f_2 + \frac{20m^3 - 270m^2 + 1230m - 1890}{(m - 2)(m - 1)m} f_3 - \frac{15m^4 - 300m^3 + 2265m^2 - 7650m + 9751}{(m - 3)(m - 2)(m - 1)m} f_4
                                                                                                                      (m-5)^6 - (m-6)^6
                                                                                                                                                                                                                                                                                                                                                                                                                                                      (m-6)^6
         +\frac{(m-5)^{6}-(m-6)^{6}}{(m-4)(m-3)(m-2)(m-1)m}f_{5}-\frac{(m-6)^{6}}{(m-5)(m-4)(m-3)(m-2)(m-1)m}f_{6}\\ \hat{N}_{J(7)}=d+\frac{7m-28}{m}f_{1}+\frac{-21m^{2}+189m-434}{m(m-1)}f_{2}+\frac{35m^{3}-525m^{2}+2660m-4550}{(m-2)(m-1)m}f_{3}+\frac{-35m^{4}+770m^{3}-6405m^{2}+23870m-33621}{(m-3)(m-2)(m-1)m}f_{4}\\ +\frac{21m^{5}-630m^{4}+7595m^{3}-45990m^{2}+139867m-170898}{(m-4)(m-3)(m-2)(m-1)m}f_{5}+\frac{(m-7)^{7}-(m-6)^{7}}{(m-4)(m-3)(m-2)(m-1)m}f_{6}\\ +\frac{(m-7)^{7}}{(m-3)(m-2)(m-1)(m-2)(m-1)m}f_{7}
                                                                     +\frac{7}{(m-6)(m-5)(m-4)(m-3)(m-2)(m-1)m}f_7
                   \frac{(m-6)(m-5)(m-4)(m-3)(m-2)(m-1)m}{\hat{N}_{J(8)}} = d + \frac{8m-36}{m} f_1 + \frac{-28m^2 + 280m - 714}{(m-1)m} f_2 + \frac{56m^3 - 924m^2 + 5152m - 9702}{(m-2)(m-1)m} f_3 + \frac{-70m^4 + 1680m^3 - 15260m^2 + 62160m - 95781}{(m-3)(m-2)(m-1)m} f_4 + \frac{56m^5 - 1820m^4 + 23800m^3 - 156520m^2 + 517608m - 688506}{(m-4)(m-3)(m-2)(m-1)m} f_5 + \frac{-28m^6 + 1176m^5 - 20650m^4 + 194949m^3 - 1029028m^2 + 2920008m - 343615}{(m-5)(m-4)(m-3)(m-2)(m-1)m} f_6 + \frac{(m-7)^8 - (m-8)^8}{(m-7)^8 - (m-8)^8} \frac{(-1)(m-8)^8}{(m-7)^8 - (m-7)^8 - (m-7)^8} \frac{(-1)(m-7)^8}{(m-7)^8 - (m-7)^8 - (m-7)^8} \frac{(-1)(m-7)^8}{(m-7)^8 - (m-7)^8 - (m-7)^8} \frac{(-1)(m-7)^8}{(m-7)^8 - (m-7)^8} \frac{(-1
                                                                       +\frac{(m-7)^8-(m-8)^8}{(m-6)(m-5)(m-4)(m-3)(m-2)(m-1)m}f_7+\frac{(-1)(m-8)^8}{(m-7)(m-6)(m-5)(m-4)(m-3)(m-2)(m-1)m}f_8+\frac{(m-7)^8-(m-8)^8}{(m-7)^8-(m-8)^8}f_8+\frac{(-1)(m-8)^8}{(m-7)^8-(m-8)^8}f_8+\frac{(-1)(m-8)^8}{(m-7)^8-(m-8)^8}f_8+\frac{(-1)(m-8)^8}{(m-7)^8-(m-8)^8}f_8+\frac{(-1)(m-8)^8}{(m-7)^8-(m-8)^8}f_8+\frac{(-1)(m-8)^8}{(m-7)^8-(m-8)^8}f_8+\frac{(-1)(m-8)^8}{(m-7)^8-(m-8)^8}f_8+\frac{(-1)(m-8)^8}{(m-7)^8-(m-8)^8}f_8+\frac{(-1)(m-8)^8}{(m-7)^8-(m-8)^8}f_8+\frac{(-1)(m-8)^8}{(m-7)^8-(m-8)^8}f_8+\frac{(-1)(m-8)^8}{(m-7)^8-(m-8)^8}f_8+\frac{(-1)(m-8)^8}{(m-7)^8-(m-8)^8}f_8+\frac{(-1)(m-8)^8}{(m-7)^8-(m-8)^8}f_8+\frac{(-1)(m-8)^8}{(m-7)^8-(m-8)^8}f_8+\frac{(-1)(m-8)^8}{(m-7)^8-(m-8)^8}f_8+\frac{(-1)(m-8)^8}{(m-7)^8-(m-8)^8}f_8+\frac{(-1)(m-8)^8}{(m-7)^8-(m-8)^8}f_8+\frac{(-1)(m-8)^8}{(m-7)^8-(m-8)^8}f_8+\frac{(-1)(m-8)^8}{(m-7)^8-(m-8)^8}f_8+\frac{(-1)(m-8)^8}{(m-7)^8-(m-8)^8}f_8+\frac{(-1)(m-8)^8}{(m-7)^8-(m-8)^8}f_8+\frac{(-1)(m-8)^8}{(m-7)^8-(m-8)^8}f_8+\frac{(-1)(m-8)^8}{(m-7)^8-(m-8)^8}f_8+\frac{(-1)(m-8)^8}{(m-7)^8-(m-8)^8}f_8+\frac{(-1)(m-8)^8}{(m-7)^8-(m-8)^8}f_8+\frac{(-1)(m-8)^8}{(m-7)^8-(m-8)^8}f_8+\frac{(-1)(m-8)^8}{(m-7)^8-(m-8)^8}f_8+\frac{(-1)(m-8)^8}{(m-7)^8-(m-8)^8}f_8+\frac{(-1)(m-8)^8}{(m-7)^8-(m-8)^8}f_8+\frac{(-1)(m-8)^8}{(m-7)^8-(m-8)^8}f_8+\frac{(-1)(m-8)^8}{(m-7)^8-(m-8)^8}f_8+\frac{(-1)(m-8)^8}{(m-7)^8-(m-8)^8}f_8+\frac{(-1)(m-8)^8}{(m-7)^8-(m-8)^8}f_8+\frac{(-1)(m-8)^8}{(m-7)^8-(m-8)^8}f_8+\frac{(-1)(m-8)^8}{(m-7)^8-(m-8)^8}f_8+\frac{(-1)(m-8)^8}{(m-7)^8-(m-8)^8}f_8+\frac{(-1)(m-8)^8}{(m-7)^8-(m-8)^8}f_8+\frac{(-1)(m-8)^8}{(m-7)^8-(m-8)^8}f_8+\frac{(-1)(m-8)^8}{(m-7)^8-(m-8)^8}f_8+\frac{(-1)(m-8)^8}{(m-7)^8-(m-8)^8}f_8+\frac{(-1)(m-8)^8}{(m-7)^8-(m-8)^8}f_8+\frac{(-1)(m-8)^8}{(m-7)^8-(m-8)^8}f_8+\frac{(-1)(m-8)^8}{(m-7)^8-(m-8)^8}f_8+\frac{(-1)(m-8)^8}{(m-7)^8-(m-8)^8}f_8+\frac{(-1)(m-8)^8}{(m-7)^8-(m-8)^8}f_8+\frac{(-1)(m-8)^8}{(m-7)^8-(m-8)^8}f_8+\frac{(-1)(m-8)^8}{(m-7)^8-(m-8)^8}f_8+\frac{(-1)(m-8)^8}{(m-7)^8-(m-8)^8}f_8+\frac{(m-7)(m-8)^8}{(m-7)^8-(m-8)^8}f_8+\frac{(m-7)(m-8)^8}{(m-7)^8-(m-8)^8}f_8+\frac{(m-7)(m-8)^8}{(m-7)^8}f_8+\frac{(m-7)(m-8)^8}{(m-7)^8}f_8+\frac{(m-7)(m-8)^8}{(m-7)^8}f_8+\frac{(m-7)(m-8)^8}{(m-7)^8}f_8+\frac{(m-7)(m-8)^8}{(m-7)^8}f_8+\frac{(m-7)(m-8)^8}{(m-7)^8}f_8+\frac{(m-7)(
          \hat{N}_{J(9)} = d + \frac{9m - 45}{m} f_1 + \frac{-36m^2 + 396m - 1110}{(m - 1)m} f_2 + \frac{84m^3 - 1512m^2 + 9198m - 18900}{(m - 2)(m - 1)m} f_3 + \frac{84m^3 - 1512m^2 + 9198m - 18900}{(m - 2)(m - 1)m} f_3 + \frac{84m^3 - 1512m^2 + 9198m - 18900}{(m - 2)(m - 1)m} f_3 + \frac{84m^3 - 1512m^2 + 9198m - 18900}{(m - 2)(m - 1)m} f_3 + \frac{84m^3 - 1512m^2 + 9198m - 18900}{(m - 2)(m - 1)m} f_3 + \frac{84m^3 - 1512m^2 + 9198m - 18900}{(m - 2)(m - 1)m} f_3 + \frac{84m^3 - 1512m^2 + 9198m - 18900}{(m - 2)(m - 1)m} f_3 + \frac{84m^3 - 1512m^2 + 9198m - 18900}{(m - 2)(m - 1)m} f_3 + \frac{84m^3 - 1512m^2 + 9198m - 18900}{(m - 2)(m - 1)m} f_3 + \frac{84m^3 - 1512m^2 + 9198m - 18900}{(m - 2)(m - 1)m} f_3 + \frac{84m^3 - 1512m^2 + 9198m - 18900}{(m - 2)(m - 1)m} f_3 + \frac{84m^3 - 1512m^2 + 9198m - 18900}{(m - 2)(m - 1)m} f_3 + \frac{84m^3 - 1512m^2 + 9198m - 18900}{(m - 2)(m - 1)m} f_3 + \frac{84m^3 - 1512m^2 + 9198m - 18900}{(m - 2)(m - 1)m} f_3 + \frac{84m^3 - 1512m^2 + 9198m - 18900}{(m - 2)(m - 1)m} f_3 + \frac{84m^3 - 1512m^2 + 9198m - 18900}{(m - 2)(m - 1)m} f_3 + \frac{84m^3 - 1512m^2 + 9198m - 18900}{(m - 2)(m - 1)m} f_3 + \frac{84m^3 - 1512m^2 + 9198m - 18900}{(m - 2)(m - 1)m} f_3 + \frac{84m^3 - 1512m^2 + 9198m - 18900}{(m - 2)(m - 1)m} f_3 + \frac{84m^3 - 1512m^2 + 9198m - 18900}{(m - 2)(m - 1)m} f_3 + \frac{84m^3 - 1512m^2 + 9198m - 18900}{(m - 2)(m - 1)m} f_3 + \frac{84m^3 - 1512m^2 + 9198m - 18900}{(m - 2)(m - 1)m} f_3 + \frac{84m^3 - 1512m^2 + 9198m - 18900}{(m - 2)(m -
                                                                       +\frac{(1/120)(m-9)^9-(1/24)(m-8)^9+(1/12)(m-7)^9-(1/12)(m-6)^9+(1/24)(m-5)^9-(1/120)(m-4)^9}{(m-3)(m-2)(m-1)m}f_{4}+\frac{(1/120)(m-9)^9-(1/24)(m-8)^9+(1/12)(m-7)^9-(1/12)(m-6)^9+(1/24)(m-5)^9-(1/120)(m-4)^9}{(m-3)(m-1)m}f_{4}+\frac{(1/120)(m-9)^9-(1/12)(m-8)^9+(1/12)(m-7)^9-(1/12)(m-6)^9+(1/12)(m-6)^9}{(m-3)(m-1)m}f_{4}+\frac{(1/120)(m-9)^9-(1/12)(m-8)^9+(1/12)(m-7)^9-(1/12)(m-6)^9}{(m-3)(m-1)^2}f_{4}+\frac{(1/120)(m-9)^9-(1/12)(m-8)^9+(1/12)(m-7)^9}{(m-3)(m-1)^2}f_{4}+\frac{(1/120)(m-9)^9-(1/12)(m-8)^9}{(m-3)(m-1)^2}f_{4}+\frac{(1/120)(m-9)^9-(1/12)(m-8)^9}{(m-3)(m-1)^2}f_{4}+\frac{(1/120)(m-9)^9-(1/12)(m-8)^9}{(m-3)(m-1)^2}f_{4}+\frac{(1/120)(m-9)^9}{(m-1)^2}f_{4}+\frac{(1/120)(m-9)^9}{(m-1)^2}f_{4}+\frac{(1/120)(m-9)^9}{(m-1)^2}f_{4}+\frac{(1/120)(m-9)^9}{(m-1)^2}f_{4}+\frac{(1/120)(m-9)^9}{(m-1)^2}f_{4}+\frac{(1/120)(m-9)^9}{(m-1)^2}f_{4}+\frac{(1/120)(m-9)^9}{(m-1)^2}f_{4}+\frac{(1/120)(m-9)^9}{(m-1)^2}f_{4}+\frac{(1/120)(m-9)^9}{(m-1)^2}f_{4}+\frac{(1/120)(m-9)^9}{(m-1)^2}f_{4}+\frac{(1/120)(m-9)^9}{(m-1)^2}f_{4}+\frac{(1/120)(m-9)^9}{(m-1)^2}f_{4}+\frac{(1/120)(m-9)^9}{(m-1)^2}f_{4}+\frac{(1/120)(m-9)^9}{(m-1)^2}f_{4}+\frac{(1/120)(m-9)^9}{(m-1)^2}f_{4}+\frac{(1/120)(m-9)^9}{(m-1)^2}f_{4}+\frac{(1/120)(m-9)^9}{(m-1)^2}f_{4}+\frac{(1/120)(m-9)^9}{(m-1)^2}f_{4}+\frac{(1/120)(m-9)^9}{(m-1)^2}f_{4}+\frac{(1/120)(m-9)^9}{(m-1)^2}f_{4}+\frac{(1/120)(m-9)^9}{(m-1)^2}f_{4}+\frac{(1/120)(m-9)^9}{(m-1)^2}f_{4}+\frac{(1/120)(m-9)^9}{(m-1)^2}f_{4}+\frac{(1/120)(m-9)^9}{(m-1)^2}f_{4}+\frac{(1/120)(m-9)^9}{(m-1)^2}f_{4}+\frac{(1/120)(m-9)^9}{(m-1)^2}f_{4}+\frac{(1/120)(m-9)^9}{(m-1)^2}f_{4}+\frac{(1/120)(m-9)^9}{(m-1)^2}f_{4}+\frac{(1/120)(m-9)^9}{(m-1)^2}f_{4}+\frac{(1/120)(m-9)^9}{(m-1)^2}f_{4}+\frac{(1/120)(m-9)^9}{(m-1)^2}f_{4}+\frac{(1/120)(m-9)^9}{(m-1)^2}f_{4}+\frac{(1/120)(m-9)^9}{(m-1)^2}f_{4}+\frac{(1/120)(m-9)^9}{(m-1)^2}f_{4}+\frac{(1/120)(m-9)^9}{(m-1)^2}f_{4}+\frac{(1/120)(m-9)^9}{(m-1)^2}f_{4}+\frac{(1/120)(m-9)^9}{(m-1)^2}f_{4}+\frac{(1/120)(m-9)^9}{(m-1)^2}f_{4}+\frac{(1/120)(m-9)^9}{(m-1)^2}f_{4}+\frac{(1/120)(m-9)^9}{(m-1)^2}f_{4}+\frac{(1/120)(m-9)^9}{(m-1)^2}f_{4}+\frac{(1/120)(m-9)^9}{(m-1)^2}f_{4}+\frac{(1/120)(m-9)^9}{(m-1)^2}f_{4}+\frac{(1/120)(m-9)^9}{(m-1)^2}f_{4}+\frac{(1/120)(m-9)^9}{(m-1)^2}f
                                                                   +\frac{(1/24)(m-9)^9-(1/6)(m-8)^9+(1/4)(m-7)^9-(1/6)(m-6)^9+(1/24)(m-5)^9}{(m-4)(m-3)(m-2)(m-1)m}f_5+\\+\frac{(1/6)(m-9)^9-(1/2)(m-8)^9+(1/2)(m-7)^9-(1/6)(m-6)^9}{(m-5)(m-4)(m-3)(m-2)(m-1)m}f_6+\frac{(1/2)(m-9)^9-(m-8)^9+(1/2)(m-7)^9}{(m-6)(m-4)(m-3)(m-2)(m-1)m}f_7+\\-(m-8)^9+(m-9)^9 \qquad (m-9)^9
                                                                                                                                                                                               -(m-8)^9+(m-9)^9
 +\frac{-(m-8)^9+(m-9)^9}{(m-7)(m-6)(m-5)(m-4)(m-3)(m-2)(m-1)m}f_8+\frac{(m-9)^9}{(m-8)(m-7)(m-6)(m-5)(m-4)(m-3)(m-2)(m-1)m}f_9\\ \hat{N}_{J(10)}=d+\frac{10m-55}{m}f_1+\frac{-45m^2+540m-1650}{(m-1)m}f_2+\frac{120m^3-2340m^2+15420m-34320}{(m-2)(m-1)m}f_3+\frac{-210m^4+5880m^3-62370m^2+296940m-535227}{(m-3)(m-2)(m-1)m}f_4\\ +\frac{252m^5-9450m^4+142800m^3-1086750m^2+4164510m-6427575}{(m-4)(m-3)(m-2)(m-1)m}f_5
                                                                          +\frac{-210m^6+10080m^5-202650m^4+2184000m^3-13306545m^2+43453200m-59411605}{f_6}
                                                                                                                                                                                                                                       (m-5)(m-4)(m-3)(m-2)(m-1)m
                                                                                -\frac{120m^{7}-7140m^{6}+182700m^{5}-2606100m^{4}+22380120m^{3}-115700130m^{2}+333396850m-413066170}{(m-6)(m-5)(m-4)(m-3)(m-2)(m-1)m}f_{7}+\frac{-(1/2)(m-10)^{10}+(m-9)^{10}-(1/2)(m-8)^{10}}{m(m-1)(m-2)(m-3)(m-4)(m-5)(m-6)(m-7)}f_{8}
                                                                                                                                                                                                                         (m-6)(m-5)(m-4)(m-3)(m-2)(m-1)m

(m-9)^{10} - (m-10)^{10}
                                                                                                                                                                                                                                                                                                                                                                                                                                                                                                                                                                                                                                                                                                                                                                       -(m-10)^{10}
                                                                       +\frac{(m-3)(m-3)(m-1)(m-2)(m-3)(m-4)(m-5)(m-6)(m-7)(m-8)}{m(m-1)(m-2)(m-3)(m-4)(m-5)(m-6)(m-7)(m-8)(m-9)}f_{10}
```